

FACTBOOK 2018-2019 and 2019-2020

Mississippi Valley State University is accredited by the Southern Association of Colleges and Schools Commission on Colleges (SACSCOC) to award baccalaureate and master's degrees. Questions about the accreditation of Mississippi Valley State University may be directed in writing to the Southern Association of Colleges and Schools Commission on Colleges at 1866 Southern Lane, Decatur, GA 30033-4097, by calling (404) 679-4500, or by using information available on SACSCOC's website (www.sacscoc.org).

FOREWORD

The Mississippi Valley State University *FactBook* is an annual publication of the Office of Institutional Research and Effectiveness. Its primary purpose is to serve as a reference for those seeking statistical information about the University.

This particular edition of the *FactBook* contains data for the academic years 2010-2011 through 2019-2020. It includes a wealth of information about Mississippi Valley State University such as historical facts, various enrollment breakdowns, faculty and staff demographics, student characteristics, and campus resources. This edition continues to reflect the changing landscape of the university, especially the enrollment perspective and key organizational changes.

For the most part, FactBook data is derived from IHL Management Information Systems (MIS) reports. These reports represent the work of many campus units. Therefore, we would like to take this opportunity to extend our gratitude to Academic Affairs, Admissions and Recruitment, Student Records, Business & Finance, Human Resources, and especially Information Technology for their contributions.

Although the 2018-2019 and 2019-2020 *FactBook* contains many new facts, we realize there are numerous opportunities for presenting data. Therefore, the Office of Institutional Research is working diligently to supply new and relevant data in future editions. In the meantime, we hope this edition will prove to be informative and useful. As always, we welcome your suggestions, comments, or recommendations for the improvement of the FactBook.

Dr. Sharon Freeman, Assistant Vice President Carol L. Lipsey, Associate Director Theresa Wheeler, Data and Compliance Analyst Nahid Chowdhury, Administrative Assistant

Office of Institutional Research and Effectiveness 14000 Highway 82 West #7266 Itta Bena, Mississippi 38941 http://www.mvsu.edu/ir

Phone: (662) 254-3145 Fax: (662) 254-3717 Email: lipsey@mvsu.edu

TABLE OF CONTENTS

Foreword		1
THE INSTITUTI	ON	
	Office of Institutional Research and Effectiveness	5
	Mission Statement	6
	Board of Trustees of State Institutions of Higher Learning	8
	Executive Cabinet	9
	Organizational Chart	10
	Presidents	11
	Historical Highlights	12
	Academic Degree Granting Departments	13
	Academic Program Inventory	14
	Quick Glance: University Overview	16
ENROLLMENT		
	MS IHL Enrollment Comparison	18
	Unduplicated Enrollment: 10-Year Trend	19
	Unduplicated Undergraduate Enrollment: 10-Year Trend	20
	Unduplicated Graduate Enrollment: 10-Year Trend	21
	Student FTE Enrollment	22
	Unduplicated Enrollment Profile: 5-Year	23
	Enrollment by Campus	24
	Unduplicated Enrollment by Delta Counties: 5-Year Trend	25
	Enrollment by Mississippi County	26
	Out-of-State Enrollment	28
	International Enrollment	29
	Fall-to-Spring Enrollment Change	30
	Summer School Enrollment	31
DEPARTMENT	S AND MAJORS	
	Unduplicated Enrollment by Department: 5-Year Trend	33
STUDENT CHA		
	ACT Composite of First-Time Freshmen	36
	Boarding Student Enrollment	37
	Age Range: 5-Year Trend	38
	Age Range by Level	39
	Student Credit Hour Production	40
	Student-to-Faculty Ratios: 10-Year Trend	43
	Retention Rates	44
	Graduation Rates	45
	Degrees Granted: 10-Year Trend	46
FACULTY AND		
	Full-Time Faculty by Department and Rank	50
	Full-Time Faculty Salaries by Rank	50
	Full-Time Faculty by Highest Degree Profile	51

	Full-Time Faculty by Tenure Status	52
	Full-Time Faculty by Ethnicity and Gender	53
	Employees by Ethnicity and EEO Categories	54
RESOURCES		
	Tuition and Fees	56
	Expenditures	57
	Revenues	58
	Research and Sponsored Programs	59
	Library Resources	60
GLOSSARY O	F TERMS	61

THE INSTITUTION

OFFICE OF INSTITUTIONAL RESEARCH AND EFFECTIVENESS

The MVSU Office of Institutional Research and Effectiveness (IRE) is an administrative support unit reporting directly to the Provost and Senior Vice President for Academic Affairs. The staff consists of an Assistant Vice President, an Associate Director, Data and Compliance Analyst and an Administrative Assistant. Our staff remains active through our membership in the Mississippi Association for Institutional Research and our membership in pertinent institutional committees.

The IRE office has a variety of responsibilities. Our primary task is to coordinate the submission of recurring IHL-MIS reports and federal IPEDS reports on behalf of the university. We also prepare a number of ad hoc reports for administrators and staff in order to inform and guide their management decisions. In addition, IRE provides information to a number of external entities.

Another very important role of IRE deals with SACSCOC accreditation and institutional effectiveness. In an effort to gauge compliance with SACSCOC standards for quality and effectiveness, IRE periodically audits compliance with SACSCOC standards and coordinates annual assessment processes. These efforts ensure the on-going quality of the University's programs and services.

MISSISSIPPI VALLEY STATE UNIVERSITY

INSTITUTIONAL STATEMENTS

MISSION

Mississippi Valley State University, as a Carnegie Classified Master's University, provides comprehensive undergraduate and graduate programs in education, the arts and sciences, and professional studies. The University is driven by its commitment to excellence in teaching, learning, service, and research — a commitment resulting in a learner-centered environment that prepares critical thinkers, exceptional communicators, and service-oriented, engaged, and productive citizens. MVSU is fundamentally committed to positively impacting the quality of life and creating extraordinary educational opportunities for the Mississippi Delta and beyond.

VISION

Mississippi Valley State University aspires to become the educational crown jewel of the Mississippi Delta, and in so doing, the institution will attract students of diverse backgrounds as a result of its innovative academic programs; commitment to developing entrepreneurs; and globalized focus intertwined throughout the academic curricula and support services. In its quest for distinctiveness, uniqueness, innovation, and longevity, the University will become the public square of the Mississippi Delta, responsible for engaging an ever-expanding group of collaborators focused on identifying and implementing solutions to the problems that have plagued the delta region for generations. As a result, Mississippi Valley State University will serve as the catalyst for an enhanced quality of life and increased educational opportunities for the citizens of a revitalized Mississippi Delta.

VALLEY'S CORE VALUES

As an institution of higher learning within the Mississippi Delta, Mississippi Valley State University believes it exists to meet the needs of all of its stakeholders and to create a positive impact throughout the region. In order to achieve its mission and move towards realization of its vision, MVSU is driven by seven values that act as an internal compass responsible for ensuring unity of effort, dedication to a common direction, and commitment to fulfilling its calling.

SERVICE

Service is at the core of the University's charter, is the impetus behind our creed, and compels us to embrace the responsibility of caring for and proactively meeting the needs of our students, our community, our region, and beyond

LEARNING

Learning impels us to ensure that our students receive a world-class education, our institution engages itself in a continuous cycle of knowledge attainment and implementation, and that best practices developed from emerging knowledge drives our decision-making and direction setting

EXCELLENCE

Excellence obliges us to reject mediocrity and instead consistently pursue high quality in regards to our programs, services, faculty and staff, initiatives, and outreach

INTEGRITY

Integrity impresses upon us that as a steward of public funding and trust, we must operate as persons and an institution of high character guided by a commitment to honor, transparency, fairness, and honesty

DISTINCTIVENESS

Distinctiveness reflects our charge to ensure that we provide relevant and contextually appropriate academic programming, deliver services that meet the emerging needs of our stakeholders, and continually assess and take advantage of potential opportunities

ENGAGEMENT

Engagement commits us to reach out and connect to current, former, and future students, establish our University as a true public square, integrate our University into the life of communities throughout the region, and partner with individuals, groups, and companies within the Mississippi Delta and beyond

RESPECT

Respect encourages us to move beyond tolerance towards acceptance of the differences that make us human, to embrace the concept that all peoples have inherent worth and are deserving of dignity, and to act with civility, kindness, and compassion to our students, faculty, staff, and the greater community of the Mississippi Delta

MISSISSIPPI INSTITUTIONS OF HIGHER LEARNING

BOARD OF TRUSTEES

Dr. Ford Dye, President Oxford, MS

Dr. J. Walt Starr, Vice President Columbus, MS

Dr. Steven Cunningham Hattiesburg, MS

Mr. Tom Duff Hattiesburg, MS

Mr. Shane Hooper Tupelo, MS

Ms. Ann H. Lamar Senatobia, MS

Ms. Jean Carter Luckey Ocean Springs, MS

> Bruce Martin Meridian, MS

Dr. Alfred E. McNair, Jr. Gautier, MS

Mr. Chip Morgan Cleveland, MS

Gee Olgletree Jackson, MS

Mr. Hal Parker Bolton, MS

Dr. Alfred Rankins, Jr., Commissioner

3825 Ridgewood Road Jackson, Mississippi 39211-6453 (601) 432-6292

MISSISSIPPI VALLEY STATE UNIVERSITY

EXECUTIVE CABINET

Dr. Jerryl Briggs *President*

Dr. Kathie Stromile Golden

Provost and Senior Vice President for Academic Affairs

Mrs. La Shon Brooks
Chief of Staff/Legislative Liaison

Ms. Joyce Dixon

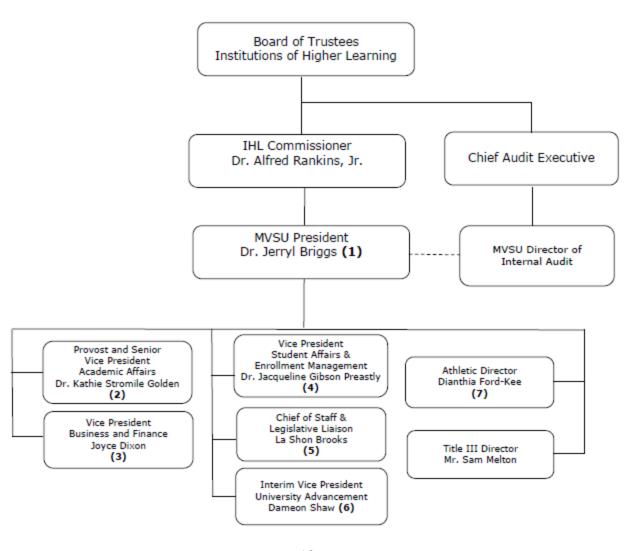
Vice President for Business and Finance/Chief Fiscal Officer

Dr. Jacqueline Gibson Vice President for Student Affairs

Mr. Dameon Shaw
Associate Vice President for Advancement

Mrs. Dianthia Ford-Kee *Director of Athletics*

Mississippi Valley State University Organizational Chart 2019-2020



MISSISSIPPI VALLEY STATE UNIVERSITY

PRESIDENTS

19	50-1971	Dr. James Herbert White
19	71-1981	Dr. Earnest A. Boykins
198	81-1982	Dr. Nathaniel Boclair (Acting)
198	82-1988	Dr. Joe L. Boyer
198	88-1988	Dr. Nathaniel Boclair (Acting)
198	88-1998	Dr. William W. Sutton
199	98-2007	Dr. Lester C. Newman
200	07-2008	Dr. Roy C. Hudson (Acting)
200	09-2012	Dr. Donna H. Oliver
20	13-2013	Dr. Al Rankins, Jr. (Acting)
20	13-2017	Dr. William B. Bynum, Jr.
20	17-Present	Dr. Jerryl Briggs

MISSISSIPPI VALLEY STATE UNIVERSITY

HISTORICAL HIGHLIGHTS

April 5, 1946 House of Representatives on March 20, 1946, and by the Senate on April 1, 1946 to establish Mississippi Vocational College February 10, 1950 Governor Fielding L. Wright and Dr. J. H. White turned the first spades of dirt at a groundbreaking ceremony signifying the birth of Mississippi Vocational College. March 1, 1950 Dr. J. H. White became the institution's first president Classes began with 305 in-service teachers at the Leflore County Training School, Itta Bena, Mississippi. 1951-1952, first academic year on the campus site. December 6, 1953 The inauguration of Dr. J. H. White was held. He retired on June 30, 1971. 1953 First graduation class – 12 graduates The Board of Trustees of State Institutions of Higher Learning approved the name Mississippi Valley State College. 1968 The college was fully accredited by the Southern Association of Colleges and Schools. 1971 July 1, 1971 Dr. E. A. Boykins became the second president. Regional accreditation was reaffirmed by the Southern Association of Colleges and Schools April 5, 1973 The inauguration of Dr. E. A. Boykins was held. He resigned effective August 14, 1981. 1974 Bill authorizing the name Mississippi Valley State University was enacted. 1976 First graduate courses were offered. August 15, 1981 Dr. Nathaniel Boclair became Acting President (August 15, 1981 –January 10, 1982). January 11, 1982 Pr. Joe L. Boyer became the third president. April 19, 1983 The inauguration of Dr. Joe L. Boyer was held. He resigned effective January 31, 1988. April 19, 1988 Dr. Nathaniel Boclair became Acting President (February 1, 1988-June 30, 1988). July 1, 1988 Dr. Nathaniel Boclair became the fourth president. November 11, 1988 The inauguration of Dr. Joe L. Boyer was held. He resigned effective January 31, 1988. Pr. William W. Sutton became the fourth president. President (February 1, 1988-June 30, 1988). Dr. Lester C. Newman became the fifth president. President (February 1, 1988-June 30, 1988). Dr. Lester C. Newman became the fifth pres	A	Course Thomas I Baile and add the Pill No. 700 Chapter 227 and the the		
establish Mississippi Vocational College Governor Fielding L. Wright and Dr. J. H. White turned the first spades of dirt at a groundbreaking ceremony signifying the birth of Mississippi Vocational College. March 1, 1950 Dr. J. H. White became the institution's first president Classes began with 305 in-service teachers at the Leflore County Training School, Itta Bena, Mississippi. 1951-1952, first academic year on the campus site. December 6, 1953 The inauguration of Dr. J. H. White was held. He retired on June 30, 1971. 1953 First graduation class – 12 graduates The Board of Trustees of State Institutions of Higher Learning approved the name Mississippi Valley State College. 1968 The college was fully accredited by the Southern Association of Colleges and Schools. July 1, 1971 Dr. E. A. Boykins became the second president. 1972 Regional accreditation was reaffirmed by the Southern Association of Colleges and Schools April 5, 1973 The inauguration of Dr. E. A. Boykins was held. He resigned effective August 14, 1981. 1974 Bill authorizing the name Mississippi Valley State University was enacted. First graduate courses were offered. August 15, 1981 Dr. Nathaniel Boclair became Acting President (August 15, 1981 – January 10, 1982). January 11, 1982 Dr. Joe L. Boyer became the third president. Regional accreditation was reaffirmed by the Southern Association of Colleges and Schools. April 19, 1983 The inauguration of Dr. Joe L. Boyer was held. He resigned effective January 31, 1988. Por. Nathaniel Boclair became Acting President (February 1, 1988-June 30, 1988). July 1, 1988 Dr. Nathaniel Boclair became Acting President (February 1, 1988-June 30, 1988). July 1, 1988 Dr. Nathaniel Boclair became he fourth president. November 11, 1988 The inauguration of Dr. Joe L. Boyer was held. He retired June 30, 1998. 1992 Regional Accreditation was reaffirmed by the Southern Association of Colleges and Schools The Mississippi Valley State University Greenwood Center opened. July 1, 1998 Dr. Lester C. Newman be	April 5, 1946	Governor Thomas L. Bailey approved House Bill No. 700, Chapter 327 passed by the		
February 10, 1950 Governor Fielding L. Wright and Dr. J. H. White turned the first spades of dirt at a groundbreaking ceremony signifying the birth of Mississippi Vocational College. Dr. J. H. White became the institution's first president Classes began with 305 in-service teachers at the Leflore County Training School, Itta Bena, Mississippi. 1951-1952, first academic year on the campus site. December 6, 1953 The inauguration of Dr. J. H. White was held. He retired on June 30, 1971. First graduation class – 12 graduates The Board of Trustees of State Institutions of Higher Learning approved the name Mississippi Valley State College. The college was fully accredited by the Southern Association of Colleges and Schools. July 1, 1971 Dr. E. A. Boykins became the second president. Regional accreditation was reaffirmed by the Southern Association of Colleges and Schools April 5, 1973 The inauguration of Dr. E. A. Boykins was held. He resigned effective August 14, 1981. 1974 Bill authorizing the name Mississippi Valley State University was enacted. 1975 First graduate courses were offered. August 15, 1981 Dr. Joe L. Boyer became the third president. 1982 Regional accreditation was reaffirmed by the Southern Association of Colleges and Schools. April 19, 1983 The inauguration of Dr. Joe L. Boyer was held. He resigned effective January 10, 1982). Dr. Nathaniel Boclair became Acting President (August 15, 1981 –January 10, 1982). Dr. Nathaniel Boclair became Acting President (February 1, 1988-June 30, 1988). Dr. William W. Sutton became the fourth president. Regional Accreditation was reaffirmed by the Southern Association of Colleges and Schools. November 11, 1988 Dr. Nathaniel Boclair became Acting President (February 1, 1988-June 30, 1988). The inauguration of Dr. William W. Sutton was held. He retired June 30, 1988. Dr. William W. Sutton became the fourth president. April 24, 1999 The inauguration of Dr. Lester C. Newman was held. Regional accreditation was reaffirmed by the Southern Associatio				
groundbreaking ceremony signifying the birth of Mississippi Vocational College. March 1, 1950 Dr. J. H. White became the institution's first president Classes began with 305 in-service teachers at the Leflore County Training School, Itta Bena, Mississippi. 1951-1952, first academic year on the campus site. December 6, 1953 The inauguration of Dr. J. H. White was held. He retired on June 30, 1971. 1953 First graduation class – 12 graduates The Board of Trustees of State Institutions of Higher Learning approved the name Mississippi Valley State College. 1968 The college was fully accredited by the Southern Association of Colleges and Schools. 1972 Regional accreditation was reaffirmed by the Southern Association of Colleges and Schools April 5, 1973 The inauguration of Dr. E. A. Boykins was held. He resigned effective August 14, 1981. 1974 Bill authorizing the name Mississippi Valley State University was enacted. 1974 Bill authorizing the name Mississippi Valley State University was enacted. 1976 First graduate courses were offered. August 15, 1981 Dr. Nathaniel Boclair became Acting President (August 15, 1981 –January 10, 1982). January 11, 1982 Dr. Joe L. Boyer became the third president. April 19, 1983 The inauguration of Dr. Joe L. Boyer was held. He resigned effective January 31, 1988. Pebruary 1, 1988 Dr. Nathaniel Boclair became Acting President (February 1, 1988-June 30, 1988). November 11, 1988 Dr. Nathaniel Boclair became Acting President (February 1, 1988-June 30, 1988). November 11, 1988 Dr. Nathaniel Boclair became the fourth president. November 11, 1988 Dr. Nathaniel Boclair became Acting President (February 1, 1988-June 30, 1988). 1992 Regional Accreditation was reaffirmed by the Southern Association of Colleges and Schools 1996 The Mississippi Valley State University Greenwood Center opened. July 1, 1998 Dr. Lester C. Newman became the fifth president. April 24, 1999 The inauguration of Dr. Lester C. Newman was held. Regional accreditation was reaffirmed	Fabruary 10, 1050			
March 1, 1950 Dr. J. H. White became the institution's first president Summer 1950 Classes began with 305 in-service teachers at the Leflore County Training School, Itta Bena, Mississippi. 1951-1952, first academic year on the campus site. December 6, 1953 The inauguration of Dr. J. H. White was held. He retired on June 30, 1971. 1953 First graduation class – 12 graduates 1964 The Board of Trustees of State Institutions of Higher Learning approved the name Mississippi Valley State College. 1968 The college was fully accredited by the Southern Association of Colleges and Schools. July 1, 1971 Dr. E. A. Boykins became the second president. 1972 Regional accreditation was reaffirmed by the Southern Association of Colleges and Schools April 5, 1973 The inauguration of Dr. E. A. Boykins was held. He resigned effective August 14, 1981. 1974 Bill authorizing the name Mississippi Valley State University was enacted. 1976 First graduate courses were offered. August 15, 1981 Dr. Nathaniel Boclair became Acting President (August 15, 1981 – January 10, 1982). January 11, 1982 Dr. Joe L. Boyer became the third president. Regional accreditation was reaffirmed by the Southern Association of Colleges and Schools. April 19, 1983 The inauguration of Dr. Joe L. Boyer was held. He resigned effective January 31, 1988. February 1, 1988 Dr. Nathaniel Boclair became Acting President (February 1, 1988-June 30, 1988). July 1, 1988 Dr. Nathaniel Boclair became Acting President (February 1, 1988-June 30, 1988). Dr. William W. Sutton became the fourth president. November 11, 1988 The inauguration of Dr. William W. Sutton was held. He retired June 30, 1998. Pegional Accreditation was reaffirmed by the Southern Association of Colleges and Schools The Mississippi Valley State University Greenwood Center opened. July 1, 1998 The inauguration of Dr. Lester C. Newman was held. Regional accreditation was reaffirmed by the Southern Association of Colleges and Schools. Dr. Boyo C. Hudson named Interim President. Dr. Donna H. Oliver, became the six	February 10, 1950			
Classes began with 30S in-service teachers at the Leffore County Training School, Itta Bena, Mississippi. 1951-1952, first academic year on the campus site. December 6, 1953 The inauguration of Dr. J. H. White was held. He retired on June 30, 1971. 1953 First graduation class – 12 graduates 1964 The Board of Trustees of State Institutions of Higher Learning approved the name Mississippi Valley State College. 1968 The college was fully accredited by the Southern Association of Colleges and Schools. 1971 Dr. E. A. Boykins became the second president. 1972 Regional accreditation was reaffirmed by the Southern Association of Colleges and Schools April 5, 1973 The inauguration of Dr. E. A. Boykins was held. He resigned effective August 14, 1981. 1974 Bill authorizing the name Mississippi Valley State University was enacted. 1976 First graduate courses were offered. August 15, 1981 Dr. Nathaniel Boclair became Acting President (August 15, 1981 – January 10, 1982). January 11, 1982 Dr. Joe L. Boyer became the third president. 1982 Regional accreditation was reaffirmed by the Southern Association of Colleges and Schools. April 19, 1983 The inauguration of Dr. Joe L. Boyer was held. He resigned effective January 31, 1988. February 1, 1988 Dr. Nathaniel Boclair became Acting President (February 1, 1988-June 30, 1988). July 1, 1988 Dr. Nathaniel Boclair became Acting President (February 1, 1988-June 30, 1988). July 1, 1988 Dr. Nilliam W. Sutton became the fourth president. November 11, 1988 The inauguration of Dr. William W. Sutton was held. He retired June 30, 1998. 1996 The Mississippi Valley State University Greenwood Center opened. July 1, 1998 Dr. Lester C. Newman became the fifth president. April 24, 1999 The inauguration of Dr. Lester C. Newman was held. Regional accreditation was reaffirmed by the Southern Association of Colleges and Schools. July 2007 Dr. Roy C. Hudson named Interim President. January 2009 Dr. Donna H. Oliver, became the sixth and	NA 1 4 4050			
Bena, Mississippi. 1951-1952, first academic year on the campus site. December 6, 1953 The inauguration of Dr. J. H. White was held. He retired on June 30, 1971. 1953 First graduation class – 12 graduates 1964 The Board of Trustees of State Institutions of Higher Learning approved the name Mississippi Valley State College. 1968 The college was fully accredited by the Southern Association of Colleges and Schools. July 1, 1971 Dr. E. A. Boykins became the second president. 1972 Regional accreditation was reaffirmed by the Southern Association of Colleges and Schools April 5, 1973 The inauguration of Dr. E. A. Boykins was held. He resigned effective August 14, 1981. 1974 Bill authorizing the name Mississippi Valley State University was enacted. 1976 First graduate courses were offered. August 15, 1981 Dr. Nathaniel Boclair became Acting President (August 15, 1981 – January 10, 1982). January 11, 1982 Dr. Joe L. Boyer became the third president. April 19, 1983 The inauguration of Dr. Joe L. Boyer was held. He resigned effective January 31, 1988. February 1, 1988 Dr. Nathaniel Boclair became Acting President (February 1, 1988-June 30, 1988). July 1, 1988 Dr. William W. Sutton became the fourth president. November 11, 1988 The inauguration of Dr. William W. Sutton was held. He retired June 30, 1998. 1992 Regional Accreditation was reaffirmed by the Southern Association of Colleges and Schools 1996 The Mississippi Valley State University Greenwood Center opened. July 1, 1998 Dr. Lester C. Newman became the fifth president. April 24, 1999 The inauguration of Dr. Lester C. Newman was held. Regional accreditation was reaffirmed by the Southern Association of Colleges and Schools. July 2007 Dr. Roy C. Hudson named Interim President. January 2009 Dr. Nona H. Oliver, became the sixth and first female president. Dr. Donna H. Oliver, became the sixth and first female president. Dr. William B. Bynum, Jr. became the seventh president.	·			
December 6, 1953 The inauguration of Dr. J. H. White was held. He retired on June 30, 1971. First graduation class – 12 graduates The Board of Trustees of State Institutions of Higher Learning approved the name Mississippi Valley State College. The college was fully accredited by the Southern Association of Colleges and Schools. July 1, 1971 Dr. E. A. Boykins became the second president. Regional accreditation was reaffirmed by the Southern Association of Colleges and Schools April 5, 1973 The inauguration of Dr. E. A. Boykins was held. He resigned effective August 14, 1981. 1974 Bill authorizing the name Mississippi Valley State University was enacted. 1976 First graduate courses were offered. Dr. Nathaniel Boclair became Acting President (August 15, 1981 – January 10, 1982). January 11, 1982 Dr. Joe L. Boyer became the third president. Regional accreditation was reaffirmed by the Southern Association of Colleges and Schools. April 19, 1983 The inauguration of Dr. Joe L. Boyer was held. He resigned effective January 31, 1988. February 1, 1988 Dr. Nathaniel Boclair became Acting President (February 1, 1988-June 30, 1988). July 1, 1988 Dr. William W. Sutton became the fourth president. November 11, 1988 The inauguration of Dr. William W. Sutton was held. He retired June 30, 1998. 1992 Regional Accreditation was reaffirmed by the Southern Association of Colleges and Schools 1996 The Mississippi Valley State University Greenwood Center opened. July 1, 1998 Dr. Lester C. Newman became the fifth president. April 24, 1999 The inauguration of Dr. Lester C. Newman was held. Regional accreditation was reaffirmed by the Southern Association of Colleges and Schools. July 2007 Dr. Roy C. Hudson named Interim President. January 2009 Dr. Donna H. Oliver, became the sixth and first female president. Dovember 2013 Dr. William B. Bynum, Jr. became the seventh president.	Summer 1950	, , ,		
First graduation class – 12 graduates The Board of Trustees of State Institutions of Higher Learning approved the name Mississippi Valley State College. 1968 The college was fully accredited by the Southern Association of Colleges and Schools. July 1, 1971 Dr. E. A. Boykins became the second president. 1972 Regional accreditation was reaffirmed by the Southern Association of Colleges and Schools April 5, 1973 The inauguration of Dr. E. A. Boykins was held. He resigned effective August 14, 1981. 1974 Bill authorizing the name Mississippi Valley State University was enacted. 1976 First graduate courses were offered. August 15, 1981 Dr. Nathaniel Boclair became Acting President (August 15, 1981 – January 10, 1982). January 11, 1982 Dr. Joe L. Boyer became the third president. 1982 Regional accreditation was reaffirmed by the Southern Association of Colleges and Schools. April 19, 1983 The inauguration of Dr. Joe L. Boyer was held. He resigned effective January 31, 1988. February 1, 1988 Dr. Nathaniel Boclair became Acting President (February 1, 1988-June 30, 1988). July 1, 1988 Dr. Nathaniel Boclair became Acting President (February 1, 1988-June 30, 1998.) 1992 Regional Accreditation was reaffirmed by the Southern Association of Colleges and Schools 1996 The inauguration of Dr. William W. Sutton was held. He retired June 30, 1998. 1996 The Mississippi Valley State University Greenwood Center opened. July 1, 1998 Dr. Lester C. Newman became the fifth president. April 24, 1999 The inauguration of Dr. Lester C. Newman was held. Regional accreditation was reaffirmed by the Southern Association of Colleges and Schools. July 2007 Dr. Roy C. Hudson named Interim President. January 2009 Dr. Donna H. Oliver, became the sixth and first female president. Dr. Al Rankins named Acting President. November 2013 Dr. William B. Bynum, Jr. became the seventh president.	December 6, 1953			
The Board of Trustees of State Institutions of Higher Learning approved the name Mississippi Valley State College. The college was fully accredited by the Southern Association of Colleges and Schools. July 1, 1971 Dr. E. A. Boykins became the second president. Regional accreditation was reaffirmed by the Southern Association of Colleges and Schools April 5, 1973 The inauguration of Dr. E. A. Boykins was held. He resigned effective August 14, 1981. 1974 Bill authorizing the name Mississippi Valley State University was enacted. First graduate courses were offered. August 15, 1981 Dr. Nathaniel Boclair became Acting President (August 15, 1981 – January 10, 1982). January 11, 1982 Dr. Joe L. Boyer became the third president. Regional accreditation was reaffirmed by the Southern Association of Colleges and Schools. April 19, 1983 The inauguration of Dr. Joe L. Boyer was held. He resigned effective January 31, 1988. February 1, 1988 Dr. Nathaniel Boclair became Acting President (February 1, 1988-June 30, 1988). July 1, 1988 Dr. Nathaniel Boclair became Acting President (February 1, 1988-June 30, 1988). Prebruary 1, 1988 The inauguration of Dr. William W. Sutton was held. He retired June 30, 1988. President (February 1, 1988-June 30, 1998). President (February 1, 1988-				
Mississippi Valley State College. The college was fully accredited by the Southern Association of Colleges and Schools. July 1, 1971 Dr. E. A. Boykins became the second president. Regional accreditation was reaffirmed by the Southern Association of Colleges and Schools April 5, 1973 The inauguration of Dr. E. A. Boykins was held. He resigned effective August 14, 1981. 1974 Bill authorizing the name Mississippi Valley State University was enacted. 1976 First graduate courses were offered. August 15, 1981 Dr. Nathaniel Boclair became Acting President (August 15, 1981 –January 10, 1982). January 11, 1982 Dr. Joe L. Boyer became the third president. Regional accreditation was reaffirmed by the Southern Association of Colleges and Schools. April 19, 1983 The inauguration of Dr. Joe L. Boyer was held. He resigned effective January 31, 1988. February 1, 1988 Dr. Nathaniel Boclair became Acting President (February 1, 1988-June 30, 1988). July 1, 1988 Dr. Nathaniel Boclair became the fourth president. November 11, 1988 Dr. William W. Sutton became the fourth president. November 11, 1988 The inauguration of Dr. William W. Sutton was held. He retired June 30, 1998. 1992 Regional Accreditation was reaffirmed by the Southern Association of Colleges and Schools 1996 The Mississippi Valley State University Greenwood Center opened. July 1, 1998 Dr. Lester C. Newman became the fifth president. April 24, 1999 The inauguration of Dr. Lester C. Newman was held. Regional accreditation was reaffirmed by the Southern Association of Colleges and Schools. July 2007 Dr. Roy C. Hudson named Interim President. January 2009 Dr. Donna H. Oliver, became the sixth and first female president. November 2013 Dr. Al Rankins named Acting President. November 2013 Dr. William B. Bynum, Jr. became the seventh president.				
The college was fully accredited by the Southern Association of Colleges and Schools. July 1, 1971 Dr. E. A. Boykins became the second president. Regional accreditation was reaffirmed by the Southern Association of Colleges and Schools April 5, 1973 The inauguration of Dr. E. A. Boykins was held. He resigned effective August 14, 1981. 1974 Bill authorizing the name Mississippi Valley State University was enacted. First graduate courses were offered. August 15, 1981 Dr. Nathaniel Boclair became Acting President (August 15, 1981 – January 10, 1982). January 11, 1982 Dr. Joe L. Boyer became the third president. Regional accreditation was reaffirmed by the Southern Association of Colleges and Schools. April 19, 1983 The inauguration of Dr. Joe L. Boyer was held. He resigned effective January 31, 1988. February 1, 1988 Dr. Nathaniel Boclair became Acting President (February 1, 1988-June 30, 1988). July 1, 1988 Dr. William W. Sutton became the fourth president. November 11, 1988 The inauguration of Dr. William W. Sutton was held. He retired June 30, 1998. 1992 Regional Accreditation was reaffirmed by the Southern Association of Colleges and Schools 1996 The Mississippi Valley State University Greenwood Center opened. July 1, 1998 Dr. Lester C. Newman became the fifth president. April 24, 1999 The inauguration of Dr. Lester C. Newman was held. Regional accreditation was reaffirmed by the Southern Association of Colleges and Schools. July 2007 Dr. Roy C. Hudson named Interim President. January 2009 Dr. Donna H. Oliver, became the sixth and first female president. November 2013 Dr. Al Rankins named Acting President.		9 11		
Regional accreditation was reaffirmed by the Southern Association of Colleges and Schools April 5, 1973 The inauguration of Dr. E. A. Boykins was held. He resigned effective August 14, 1981. 1974 Bill authorizing the name Mississippi Valley State University was enacted. 1976 First graduate courses were offered. August 15, 1981 Dr. Nathaniel Boclair became Acting President (August 15, 1981 –January 10, 1982). January 11, 1982 Dr. Joe L. Boyer became the third president. Regional accreditation was reaffirmed by the Southern Association of Colleges and Schools. April 19, 1983 The inauguration of Dr. Joe L. Boyer was held. He resigned effective January 31, 1988. February 1, 1988 Dr. Nathaniel Boclair became Acting President (February 1, 1988-June 30, 1988). July 1, 1988 Dr. William W. Sutton became the fourth president. November 11, 1988 The inauguration of Dr. William W. Sutton was held. He retired June 30, 1998. 1992 Regional Accreditation was reaffirmed by the Southern Association of Colleges and Schools 1996 The Mississippi Valley State University Greenwood Center opened. July 1, 1998 Dr. Lester C. Newman became the fifth president. April 24, 1999 The inauguration of Dr. Lester C. Newman was held. Regional accreditation was reaffirmed by the Southern Association of Colleges and Schools. July 2007 Dr. Roy C. Hudson named Interim President. January 2009 Dr. Donna H. Oliver, became the sixth and first female president. January 2013 Dr. Al Rankins named Acting President.	1968			
April 5, 1973 The inauguration of Dr. E. A. Boykins was held. He resigned effective August 14, 1981. 1974 Bill authorizing the name Mississippi Valley State University was enacted. 1976 First graduate courses were offered. August 15, 1981 Dr. Nathaniel Boclair became Acting President (August 15, 1981 – January 10, 1982). January 11, 1982 Dr. Joe L. Boyer became the third president. Regional accreditation was reaffirmed by the Southern Association of Colleges and Schools. April 19, 1983 The inauguration of Dr. Joe L. Boyer was held. He resigned effective January 31, 1988. February 1, 1988 Dr. Nathaniel Boclair became Acting President (February 1, 1988-June 30, 1988). July 1, 1988 Dr. William W. Sutton became the fourth president. November 11, 1988 The inauguration of Dr. William W. Sutton was held. He retired June 30, 1998. 1992 Regional Accreditation was reaffirmed by the Southern Association of Colleges and Schools 1996 The Mississippi Valley State University Greenwood Center opened. July 1, 1998 Dr. Lester C. Newman became the fifth president. April 24, 1999 The inauguration of Dr. Lester C. Newman was held. Regional accreditation was reaffirmed by the Southern Association of Colleges and Schools. July 2007 Dr. Roy C. Hudson named Interim President. January 2009 Dr. Donna H. Oliver, became the sixth and first female president. January 2013 Dr. Al Rankins named Acting President. November 2013 Dr. William B. Bynum, Jr. became the seventh president.	July 1, 1971	Dr. E. A. Boykins became the second president.		
April 5, 1973 The inauguration of Dr. E. A. Boykins was held. He resigned effective August 14, 1981. 1974 Bill authorizing the name Mississippi Valley State University was enacted. 1976 First graduate courses were offered. August 15, 1981 Dr. Nathaniel Boclair became Acting President (August 15, 1981 – January 10, 1982). January 11, 1982 Dr. Joe L. Boyer became the third president. 1982 Regional accreditation was reaffirmed by the Southern Association of Colleges and Schools. April 19, 1983 The inauguration of Dr. Joe L. Boyer was held. He resigned effective January 31, 1988. February 1, 1988 Dr. Nathaniel Boclair became Acting President (February 1, 1988-June 30, 1988). July 1, 1988 Dr. William W. Sutton became the fourth president. November 11, 1988 The inauguration of Dr. William W. Sutton was held. He retired June 30, 1998. 1992 Regional Accreditation was reaffirmed by the Southern Association of Colleges and Schools 1996 The Mississippi Valley State University Greenwood Center opened. July 1, 1998 Dr. Lester C. Newman became the fifth president. April 24, 1999 The inauguration of Dr. Lester C. Newman was held. Regional accreditation was reaffirmed by the Southern Association of Colleges and Schools. July 2007 Dr. Roy C. Hudson named Interim President. January 2009 Dr. Donna H. Oliver, became the sixth and first female president. January 2013 Dr. Al Rankins named Acting President. November 2013 Dr. William B. Bynum, Jr. became the seventh president.		Regional accreditation was reaffirmed by the Southern Association of Colleges and		
Bill authorizing the name Mississippi Valley State University was enacted. 1976 First graduate courses were offered. August 15, 1981 Dr. Nathaniel Boclair became Acting President (August 15, 1981 –January 10, 1982). January 11, 1982 Dr. Joe L. Boyer became the third president. 1982 Regional accreditation was reaffirmed by the Southern Association of Colleges and Schools. April 19, 1983 The inauguration of Dr. Joe L. Boyer was held. He resigned effective January 31, 1988. February 1, 1988 Dr. Nathaniel Boclair became Acting President (February 1, 1988-June 30, 1988). July 1, 1988 Dr. William W. Sutton became the fourth president. November 11, 1988 The inauguration of Dr. William W. Sutton was held. He retired June 30, 1998. 1992 Regional Accreditation was reaffirmed by the Southern Association of Colleges and Schools 1996 The Mississippi Valley State University Greenwood Center opened. July 1, 1998 Dr. Lester C. Newman became the fifth president. April 24, 1999 The inauguration of Dr. Lester C. Newman was held. Regional accreditation was reaffirmed by the Southern Association of Colleges and Schools. July 2007 Dr. Roy C. Hudson named Interim President. January 2009 Dr. Donna H. Oliver, became the sixth and first female president. January 2013 Dr. Al Rankins named Acting President. November 2013 Dr. William B. Bynum, Jr. became the seventh president.		Schools		
First graduate courses were offered. August 15, 1981 Dr. Nathaniel Boclair became Acting President (August 15, 1981 – January 10, 1982). January 11, 1982 Dr. Joe L. Boyer became the third president. Regional accreditation was reaffirmed by the Southern Association of Colleges and Schools. April 19, 1983 The inauguration of Dr. Joe L. Boyer was held. He resigned effective January 31, 1988. February 1, 1988 Dr. Nathaniel Boclair became Acting President (February 1, 1988-June 30, 1988). July 1, 1988 Dr. William W. Sutton became the fourth president. November 11, 1988 The inauguration of Dr. William W. Sutton was held. He retired June 30, 1998. Regional Accreditation was reaffirmed by the Southern Association of Colleges and Schools 1996 The Mississippi Valley State University Greenwood Center opened. July 1, 1998 Dr. Lester C. Newman became the fifth president. April 24, 1999 The inauguration of Dr. Lester C. Newman was held. Regional accreditation was reaffirmed by the Southern Association of Colleges and Schools. July 2007 Dr. Roy C. Hudson named Interim President. January 2009 Dr. Donna H. Oliver, became the sixth and first female president. January 2013 Dr. Al Rankins named Acting President. November 2013 Dr. William B. Bynum, Jr. became the seventh president.	April 5, 1973	The inauguration of Dr. E. A. Boykins was held. He resigned effective August 14, 1981.		
August 15, 1981 Dr. Nathaniel Boclair became Acting President (August 15, 1981 – January 10, 1982). January 11, 1982 Dr. Joe L. Boyer became the third president. Regional accreditation was reaffirmed by the Southern Association of Colleges and Schools. April 19, 1983 The inauguration of Dr. Joe L. Boyer was held. He resigned effective January 31, 1988. February 1, 1988 Dr. Nathaniel Boclair became Acting President (February 1, 1988-June 30, 1988). July 1, 1988 Dr. William W. Sutton became the fourth president. November 11, 1988 The inauguration of Dr. William W. Sutton was held. He retired June 30, 1998. Regional Accreditation was reaffirmed by the Southern Association of Colleges and Schools 1996 The Mississippi Valley State University Greenwood Center opened. July 1, 1998 Dr. Lester C. Newman became the fifth president. April 24, 1999 The inauguration of Dr. Lester C. Newman was held. Regional accreditation was reaffirmed by the Southern Association of Colleges and Schools. July 2007 Dr. Roy C. Hudson named Interim President. January 2009 Dr. Donna H. Oliver, became the sixth and first female president. November 2013 Dr. William B. Bynum, Jr. became the seventh president.	1974	Bill authorizing the name Mississippi Valley State University was enacted.		
January 11, 1982 Dr. Joe L. Boyer became the third president. Regional accreditation was reaffirmed by the Southern Association of Colleges and Schools. April 19, 1983 The inauguration of Dr. Joe L. Boyer was held. He resigned effective January 31, 1988. February 1, 1988 Dr. Nathaniel Boclair became Acting President (February 1, 1988-June 30, 1988). July 1, 1988 Dr. William W. Sutton became the fourth president. November 11, 1988 The inauguration of Dr. William W. Sutton was held. He retired June 30, 1998. Regional Accreditation was reaffirmed by the Southern Association of Colleges and Schools The Mississippi Valley State University Greenwood Center opened. July 1, 1998 Dr. Lester C. Newman became the fifth president. April 24, 1999 The inauguration of Dr. Lester C. Newman was held. Regional accreditation was reaffirmed by the Southern Association of Colleges and Schools. July 2007 Dr. Roy C. Hudson named Interim President. January 2009 Dr. Donna H. Oliver, became the sixth and first female president. Dr. Al Rankins named Acting President. November 2013 Dr. William B. Bynum, Jr. became the seventh president.	1976	First graduate courses were offered.		
Regional accreditation was reaffirmed by the Southern Association of Colleges and Schools. April 19, 1983 The inauguration of Dr. Joe L. Boyer was held. He resigned effective January 31, 1988. February 1, 1988 Dr. Nathaniel Boclair became Acting President (February 1, 1988-June 30, 1988). July 1, 1988 Dr. William W. Sutton became the fourth president. November 11, 1988 The inauguration of Dr. William W. Sutton was held. He retired June 30, 1998. Regional Accreditation was reaffirmed by the Southern Association of Colleges and Schools The Mississippi Valley State University Greenwood Center opened. July 1, 1998 Dr. Lester C. Newman became the fifth president. April 24, 1999 The inauguration of Dr. Lester C. Newman was held. Regional accreditation was reaffirmed by the Southern Association of Colleges and Schools. July 2007 Dr. Roy C. Hudson named Interim President. January 2009 Dr. Donna H. Oliver, became the sixth and first female president. January 2013 Dr. Al Rankins named Acting President. November 2013 Dr. William B. Bynum, Jr. became the seventh president.	August 15, 1981	Dr. Nathaniel Boclair became Acting President (August 15, 1981 – January 10, 1982).		
Schools. April 19, 1983 The inauguration of Dr. Joe L. Boyer was held. He resigned effective January 31, 1988. February 1, 1988 Dr. Nathaniel Boclair became Acting President (February 1, 1988-June 30, 1988). July 1, 1988 Dr. William W. Sutton became the fourth president. November 11, 1988 The inauguration of Dr. William W. Sutton was held. He retired June 30, 1998. 1992 Regional Accreditation was reaffirmed by the Southern Association of Colleges and Schools 1996 The Mississippi Valley State University Greenwood Center opened. July 1, 1998 Dr. Lester C. Newman became the fifth president. April 24, 1999 The inauguration of Dr. Lester C. Newman was held. 2002 Regional accreditation was reaffirmed by the Southern Association of Colleges and Schools. July 2007 Dr. Roy C. Hudson named Interim President. January 2009 Dr. Donna H. Oliver, became the sixth and first female president. November 2013 Dr. William B. Bynum, Jr. became the seventh president.	January 11, 1982	Dr. Joe L. Boyer became the third president.		
April 19, 1983 The inauguration of Dr. Joe L. Boyer was held. He resigned effective January 31, 1988. February 1, 1988 Dr. Nathaniel Boclair became Acting President (February 1, 1988-June 30, 1988). July 1, 1988 Dr. William W. Sutton became the fourth president. November 11, 1988 The inauguration of Dr. William W. Sutton was held. He retired June 30, 1998. 1992 Regional Accreditation was reaffirmed by the Southern Association of Colleges and Schools 1996 The Mississippi Valley State University Greenwood Center opened. July 1, 1998 Dr. Lester C. Newman became the fifth president. April 24, 1999 The inauguration of Dr. Lester C. Newman was held. 2002 Regional accreditation was reaffirmed by the Southern Association of Colleges and Schools. July 2007 Dr. Roy C. Hudson named Interim President. January 2009 Dr. Donna H. Oliver, became the sixth and first female president. January 2013 Dr. Al Rankins named Acting President. November 2013 Dr. William B. Bynum, Jr. became the seventh president.	1982	Regional accreditation was reaffirmed by the Southern Association of Colleges and		
February 1, 1988 Dr. Nathaniel Boclair became Acting President (February 1, 1988-June 30, 1988). Dr. William W. Sutton became the fourth president. The inauguration of Dr. William W. Sutton was held. He retired June 30, 1998. Regional Accreditation was reaffirmed by the Southern Association of Colleges and Schools The Mississippi Valley State University Greenwood Center opened. July 1, 1998 Dr. Lester C. Newman became the fifth president. April 24, 1999 The inauguration of Dr. Lester C. Newman was held. Regional accreditation was reaffirmed by the Southern Association of Colleges and Schools. July 2007 Dr. Roy C. Hudson named Interim President. January 2009 Dr. Donna H. Oliver, became the sixth and first female president. November 2013 Dr. William B. Bynum, Jr. became the seventh president.		Schools.		
July 1, 1988 Dr. William W. Sutton became the fourth president. November 11, 1988 The inauguration of Dr. William W. Sutton was held. He retired June 30, 1998. 1992 Regional Accreditation was reaffirmed by the Southern Association of Colleges and Schools 1996 The Mississippi Valley State University Greenwood Center opened. July 1, 1998 Dr. Lester C. Newman became the fifth president. April 24, 1999 The inauguration of Dr. Lester C. Newman was held. 2002 Regional accreditation was reaffirmed by the Southern Association of Colleges and Schools. July 2007 Dr. Roy C. Hudson named Interim President. January 2009 Dr. Donna H. Oliver, became the sixth and first female president. January 2013 Dr. Al Rankins named Acting President. November 2013 Dr. William B. Bynum, Jr. became the seventh president.	April 19, 1983	The inauguration of Dr. Joe L. Boyer was held. He resigned effective January 31, 1988.		
November 11, 1988 The inauguration of Dr. William W. Sutton was held. He retired June 30, 1998. Regional Accreditation was reaffirmed by the Southern Association of Colleges and Schools The Mississippi Valley State University Greenwood Center opened. July 1, 1998 Dr. Lester C. Newman became the fifth president. April 24, 1999 The inauguration of Dr. Lester C. Newman was held. 2002 Regional accreditation was reaffirmed by the Southern Association of Colleges and Schools. July 2007 Dr. Roy C. Hudson named Interim President. January 2009 Dr. Donna H. Oliver, became the sixth and first female president. January 2013 Dr. Al Rankins named Acting President. November 2013 Dr. William B. Bynum, Jr. became the seventh president.	February 1, 1988	Dr. Nathaniel Boclair became Acting President (February 1, 1988-June 30, 1988).		
Regional Accreditation was reaffirmed by the Southern Association of Colleges and Schools The Mississippi Valley State University Greenwood Center opened. July 1, 1998 Dr. Lester C. Newman became the fifth president. April 24, 1999 The inauguration of Dr. Lester C. Newman was held. Regional accreditation was reaffirmed by the Southern Association of Colleges and Schools. July 2007 Dr. Roy C. Hudson named Interim President. January 2009 Dr. Donna H. Oliver, became the sixth and first female president. January 2013 Dr. Al Rankins named Acting President. November 2013 Dr. William B. Bynum, Jr. became the seventh president.	July 1, 1988	Dr. William W. Sutton became the fourth president.		
Schools The Mississippi Valley State University Greenwood Center opened. July 1, 1998 Dr. Lester C. Newman became the fifth president. April 24, 1999 The inauguration of Dr. Lester C. Newman was held. 2002 Regional accreditation was reaffirmed by the Southern Association of Colleges and Schools. July 2007 Dr. Roy C. Hudson named Interim President. January 2009 Dr. Donna H. Oliver, became the sixth and first female president. January 2013 Dr. Al Rankins named Acting President. November 2013 Dr. William B. Bynum, Jr. became the seventh president.	November 11, 1988	The inauguration of Dr. William W. Sutton was held. He retired June 30, 1998.		
1996 The Mississippi Valley State University Greenwood Center opened. July 1, 1998 Dr. Lester C. Newman became the fifth president. April 24, 1999 The inauguration of Dr. Lester C. Newman was held. 2002 Regional accreditation was reaffirmed by the Southern Association of Colleges and Schools. July 2007 Dr. Roy C. Hudson named Interim President. January 2009 Dr. Donna H. Oliver, became the sixth and first female president. January 2013 Dr. Al Rankins named Acting President. November 2013 Dr. William B. Bynum, Jr. became the seventh president.	1992	Regional Accreditation was reaffirmed by the Southern Association of Colleges and		
July 1, 1998Dr. Lester C. Newman became the fifth president.April 24, 1999The inauguration of Dr. Lester C. Newman was held.2002Regional accreditation was reaffirmed by the Southern Association of Colleges and Schools.July 2007Dr. Roy C. Hudson named Interim President.January 2009Dr. Donna H. Oliver, became the sixth and first female president.January 2013Dr. Al Rankins named Acting President.November 2013Dr. William B. Bynum, Jr. became the seventh president.		Schools		
April 24, 1999 The inauguration of Dr. Lester C. Newman was held. 2002 Regional accreditation was reaffirmed by the Southern Association of Colleges and Schools. July 2007 Dr. Roy C. Hudson named Interim President. January 2009 Dr. Donna H. Oliver, became the sixth and first female president. January 2013 Dr. Al Rankins named Acting President. November 2013 Dr. William B. Bynum, Jr. became the seventh president.	1996	The Mississippi Valley State University Greenwood Center opened.		
Regional accreditation was reaffirmed by the Southern Association of Colleges and Schools. July 2007 Dr. Roy C. Hudson named Interim President. January 2009 Dr. Donna H. Oliver, became the sixth and first female president. January 2013 Dr. Al Rankins named Acting President. November 2013 Dr. William B. Bynum, Jr. became the seventh president.	July 1, 1998	Dr. Lester C. Newman became the fifth president.		
Schools. July 2007 Dr. Roy C. Hudson named Interim President. January 2009 Dr. Donna H. Oliver, became the sixth and first female president. January 2013 Dr. Al Rankins named Acting President. November 2013 Dr. William B. Bynum, Jr. became the seventh president.	April 24, 1999	The inauguration of Dr. Lester C. Newman was held.		
July 2007Dr. Roy C. Hudson named Interim President.January 2009Dr. Donna H. Oliver, became the sixth and first female president.January 2013Dr. Al Rankins named Acting President.November 2013Dr. William B. Bynum, Jr. became the seventh president.	2002	Regional accreditation was reaffirmed by the Southern Association of Colleges and		
January 2009Dr. Donna H. Oliver, became the sixth and first female president.January 2013Dr. Al Rankins named Acting President.November 2013Dr. William B. Bynum, Jr. became the seventh president.		Schools.		
January 2013 Dr. Al Rankins named Acting President. November 2013 Dr. William B. Bynum, Jr. became the seventh president.	July 2007	Dr. Roy C. Hudson named Interim President.		
November 2013 Dr. William B. Bynum, Jr. became the seventh president.	January 2009	Dr. Donna H. Oliver, became the sixth and first female president.		
	January 2013			
October 2017 Dr. Jerryl Briggs became the eighth president.	November 2013	Dr. William B. Bynum, Jr. became the seventh president.		
	October 2017	Dr. Jerryl Briggs became the eighth president.		

ACADEMIC DEGREE GRANTING DEPARMENTS

DEPARTMENTS
Engineering Technology
Business Administration
Criminal Justice
Education
English & Foreign Languages
Fine Arts
Health, Physical Education and Recreation
Mass Communication
Mathematics, Computer & Information Sciences
Natural Science & Environmental Health
Social Sciences
Social Work

ACADEMIC PROGRAM INVENTORY

UNDERGRADUATE PROGRAMS

Department	Undergraduate Program Title	Level	Degree	CIP
Business Administration	Accounting	Bachelor	BS	520301
Business Administration	Business Administration	Bachelor	BS	520201
Criminal Justice	Criminal Justice	Bachelor	BS	430104
Education	Early Childhood Education	Bachelor	BS	131209
Education	Elementary Education	Bachelor	BS	131202
Education	Secondary Education	Bachelor	BSEd	131205
English and Foreign Languages	English	Bachelor	BA	230101
Fine Arts	Art	Bachelor	ВА	500101
Fine Arts	Music	Bachelor	BA	500901
Fine Arts	Music Education	Bachelor	BA	500901
Health, Physical Education and Recreations	Health, Physical Education and Recreation	Bachelor	BS	310504
Engineering Technology	Engineering Technology	Bachelor	BS	150612
Mass Communications	Communications	Bachelor	BA	090902
Mass Communications	Speech	Bachelor	BA	231304
Mathematics, Computer and Information Sciences	Computer Science	Bachelor	BS	110101
Mathematics, Computer and Information Sciences	Mathematics	Bachelor	BS	270101
Natural Science and Environmental Health	Biology	Bachelor	BS	260101
Natural Science and Environmental Health	Chemistry	Bachelor	BS	400501
Natural Science and Environmental Health	Environmental Health	Bachelor	BS	512202
Social Sciences	General Studies	Bachelor	BA	240102
Social Sciences	Government & Politics	Bachelor	BA	451001
Social Sciences	History	Bachelor	BS	540101
Social Sciences	Pre- Law/Legal Studies	Bachelor	BA	220001
Social Sciences	Sociology	Bachelor	BS	451101
Social Sciences	University Studies	Bachelor	BA	240102
Social Work	Social Work	Bachelor	BSW	440701

ACADEMIC PROGRAM INVENTORY

GRADUATE PROGRAMS

Department	Graduate Program Title	Level	Degree	CIP
Business Administration	Business Administration	Master	MBA	520201
Criminal Justice	Criminal Justice	Master	MS	430103
Education	Master of Arts in Teaching	Master	MAT	131206
Health, Physical Education & Recreation	Sports Administration	Master	MS	310504
Mass Communication	Convergent Media	Master	MS	090903
Natural Science and Environmental Health	Bioinformatics	Master	MS	261103
Natural Science and Environmental Health	Environmental Health	Master	MS	512202
Social Sciences	Rural Public Policy and Planning	Master	MA	440401
Social Work	Social Work	Master	MSW	440701

MISSISSIPPI VALLEY STATE UNIVERSITY

QUICK GLANCE: UNIVERSITY OVERVIEW.

Location: 14000 Highway 82 West

Itta Bena, Mississippi 38930

Phone: 662-254-9041

Website: http://www.mvsu.edu

Institutional

Characteristics: Public, 4-year

Carnegie Classification: Master's S: Master's Colleges and Universities

(Smaller Programs)

Accreditation: Southern Association of Colleges and Schools Commission on Colleges

Enrollment: Fall 2018: 2,285

Fall 2019: 2,147

Degrees Granted: Spring 2018: 411

Spring 2020: 390

Employees: Fall 2018: 522

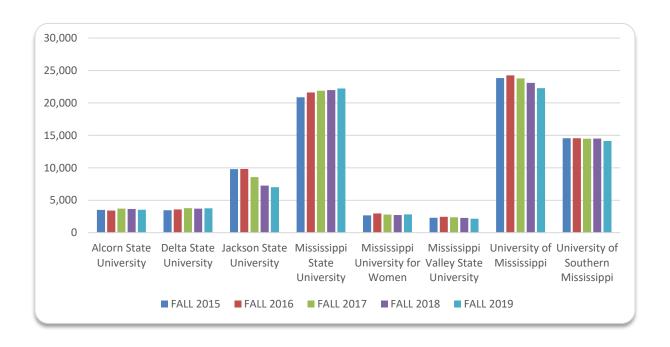
Fall 2019: 525

ENROLLMENT 17

MISSISSIPPI INSTITUTIONS OF HIGHER LEARNING

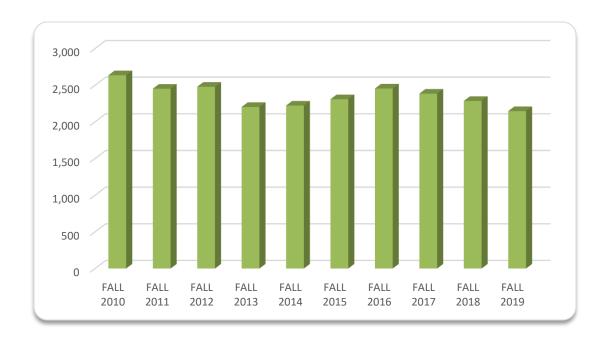
UNDUPLICATED ENROLLMENT COMPARSION: 5-YEAR TREND

INSTITUTIONS	FALL 2015	FALL 2016	FALL 2017	FALL 2018	FALL 2019
Alcorn State University	3,518	3,420	3,716	3,658	3,523
Delta State University	3,460	3,588	3,789	3,716	3,761
Jackson State University	9,802	9,811	8,558	7,250	7,020
Mississippi State University	20,873	21,622	21,883	21,974	22,226
Mississippi University for Women	2,673	2,956	2,789	2,711	2,811
Mississippi Valley State University	2,309	2,455	2,385	2,285	2,147
University of Mississippi	23,838	24,250	23,780	23,090	22,273
University of Southern Mississippi	14,551	14,552	14,478	14,509	14,133
IHL System Total	81,024	82,654	81,378	79,193	77,894



MISSISSIPPI VALLEY STATE UNIVERSITY UNDUPLICATED TOTAL ENROLLMENT: 10-YEAR TREND

YEAR	ENROLLMENT	# CHANGE	% CHANGE
FALL 2010	2,636	-214	-7.50%
FALL 2011	2,452	-184	-7.00%
FALL 2012	2,479	27	1.00%
FALL 2013	2,203	-276	-11.30%
FALL 2014	2,222	19	7.00%
FALL 2015	2,309	87	3.91%
FALL 2016	2,455	146	6.32%
FALL 2017	2,385	-70	-3.00%
FALL 2018	2,285	-100	-4.19%
FALL 2019	2,147	-138	-6.04%



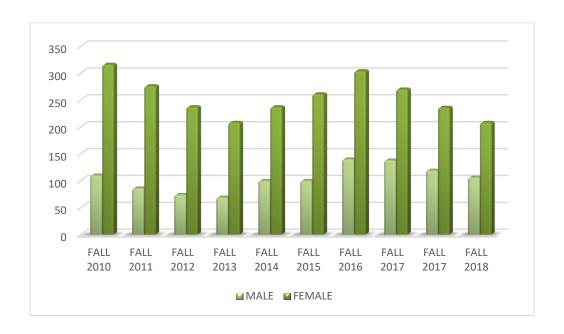
UNDUPLICATED UNDERGRADUATE ENROLLMENT: 10-YEAR TREND

YEAR	MALE	FEMALE	TOTAL
FALL 2010	842	1,368	2,210
FALL 2011	812	1,278	2,090
FALL 2012	921	1,558	2,479
FALL 2013	814	1,112	1,926
FALL 2014	807	1,078	1,885
FALL 2015	804	1,144	1,948
FALL 2016	804	1,207	2,011
FALL 2017	774	1,203	1,977
FALL 2018	768	1,162	1,930
FALL 2019	724	1,109	1,833



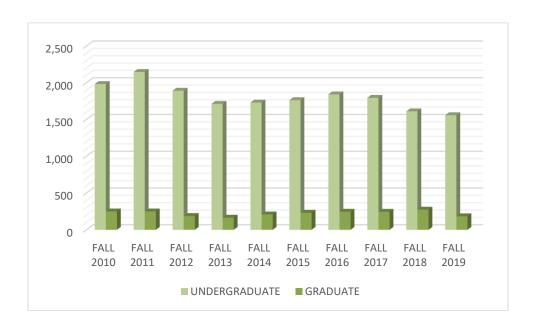
UNDUPLICATED GRADUATE ENROLLMENT: 10-YEAR TREND

YEAR	MALE	FEMALE	TOTAL
FALL 2010	110	316	426
FALL 2011	86	276	362
FALL 2012	74	237	311
FALL 2013	69	208	277
FALL 2014	100	237	337
FALL 2015	100	261	361
FALL 2016	140	304	444
FALL 2017	138	270	408
FALL 2017	119	236	355
FALL 2018	106	208	314



STUDENT FTE: 10-YEAR TREND

YEAR	UNDERGRADUATE	GRADUATE	TOTAL
FALL 2010	1,983	250	2,233
FALL 2011	2,147	250	2,397
FALL 2012	1,892	188	2,080
FALL 2013	1,713	165	1,878
FALL 2014	1,731	209	1,940
FALL 2015	1,764	232	1,996
FALL 2016	1,842	246	2,088
FALL 2017	1,795	245	2,040
FALL 2018	1,611	274	1,885
FALL 2019	1,559	184	1,743



UNDUPLICATED ENROLLMENT PROFILE: 5-YEAR TREND

CHARACTERISTIC	FALL	2015	FALL	2016	FALL	2017	FALL	2018	FALL	2019
	#	%	#	%	#	%	#	%	#	%
TOTAL	2,309	100%	2,455	100%	2,385	100%	2,285	100%	2,147	100%
Male	904	39%	944	38%	912	38%	887	39%	830	39%
Female	1,405	61%	1,511	62%	1,473	62%	1,398	61%	1,317	61%
Black	2,124	92%	2,256	92%	2,172	91%	2,084	91%	1,962	91%
White	61	3%	68	3%	50	2%	46	2%	42	2%
Hispanic	18	1%	22	1%	29	1%	26	1%	21	1%
Asian	8	0%	9	0.4%	15	1%	11	1%	7	0%
American Indian	0	0%	1	0%	1	0%	1	0%	1	0%
Native Hawaiian	1	0%	4	0.2%	4	0%	3	0%	8	0%
Multi-Racial	5	0%	11	0.4%	14	1%	4	0%	4	0%
Not Identified	92	4%	84	3%	100	4%	110	5%	102	5%
Full-Time	1,865	81%	1,896	77%	1,797	75%	1,636	72%	1,512	70%
Part-Time	444	19%	559	23%	588	25%	649	28%	635	30%
In-State	1,767	77%	1,895	77%	1,835	77%	1,724	75%	1,590	74%
Out-of-State	542	23%	560	23%	550	23%	561	25%	557	25%
Freshmen	771	33%	790	32%	874	37%	849	37%	805	37%
Sophomore	425	18%	388	16%	369	15%	363	16%	327	15%
Junior	351	15%	396	16%	328	14%	333	15%	323	15%
Senior	401	17%	437	18%	406	17%	385	17%	378	18%
Graduate	361	16%	444	18%	408	17%	355	15%	314	15%
First-Time Freshmen	370	19%	393	19%	405	20%	380	20%	333	18%
Returning UG	1,105	57%	1,106	57%	1,009	51%	1,014	53%	955	52%
Readmit UG	131	7%	99	7%	94	5%	88	5%	98	5%
Transfer	161	8%	194	8%	197	10%	175	8%	160	9%
Transient	1	0%	0	0%	0	0%	0	0%	0	0%
Over 21	6	0%	3	0%	8	0%	2	0%	7	0%
Other	174	9%	216	9%	264	13%	271	14%	280	15%
Total Undergraduate	1,948	84%	2,011	82%	1,977	83%	1,930	84%	1,833	85%
First-Time Graduate	121	5%	213	9%	105	4%	97	27%	112	36%
Returning Graduate	240	11%	231	9%	303	13%	258	73%	202	64%
Total Graduate	361	16%	444	18%	408	17%	355	16%	314	15%
*Main Campus	2,239	92%	2,449	93%	2,385	99%	2,284	99%	2,147	100%
*Greenville Campus	58	2%	92	3%	0	0%	0	0%	0	0%
*Greenwood Campus	0	0%	0	0%	0	0%	0	0%	0	0%
*Coahoma CCC	78	3%	103	4%	35	1%	17	1%	6	0%
*Other Locations	56	2%	0	0%	0	0%	0	0%	0	0%
Total Duplicated	2,431	100%	2,644	100%	2,420	100%	2,301	100%	2,153	100%

 $[\]hbox{*Represents duplicated enrollment of students enrolled on multiple campuses}.$

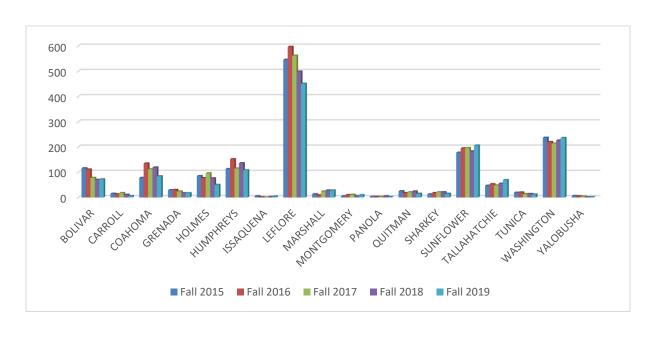
DUPLICATED ENROLLMENT BY CAMPUS: 10-YEAR TREND

	CAMPUS								
YEAR	MAIN	GREENWOOD	GREENVILLE	СОАНОМА	OTHER	TOTAL			
FALL 2010	2,608	83	149	0	0	2,840			
FALL 2011	2,418	130	97	0	0	2,645			
FALL 2012	2,408	0	149	0	0	2,557			
FALL 2013	2,201	0	47	0	0	2,248			
FALL 2014	2,184	0	52	0	0	2,236			
FALL 2015	2,239	0	58	78	56	2,431			
FALL 2016	2,449	0	92	103	0	2,644			
FALL 2017	2,385	0	0	35	0	2,420			
FALL 2018	2,284	0	0	17	0	2,301			
FALL 2019	2,147	0	0	6	0	2,153			



UNDUPLICATED ENROLLMENT BY DELTA COUNTIES: 5-YEAR TREND

DELTA COUNTIES	2015	2016	2017	2018	2019
BOLIVAR	116	111	78	70	72
CARROLL	15	13	18	11	6
СОАНОМА	78	135	112	119	84
GRENADA	29	30	24	17	17
HOLMES	85	77	96	76	50
HUMPHREYS	113	152	115	136	108
ISSAQUENA	5	1	0	2	4
LEFLORE	546	597	562	499	451
MARSHALL	13	9	24	28	28
MONTGOMERY	5	10	11	6	9
PANOLA	3	3	3	5	2
QUITMAN	25	18	21	24	15
SHARKEY	13	18	21	21	15
SUNFLOWER	178	195	196	183	206
TALLAHATCHIE	47	53	48	55	69
TUNICA	19	20	14	14	12
WASHINGTON	237	220	214	226	236
YALOBUSHA	6	5	4	1	1
DELTA TOTAL	1,533	1,667	1,561	1,493	1,385
% TOTAL ENROLLMENT	66%	68%	65%	65%	65%
UNIVERSITY TOTAL	2,309	2,455	2,385	2,285	2,147



ENROLLMENT BY MISSISSIPPI COUNTY

Mississippi Counties	Fall 2018	Fall 2019
Adams	1	1
Alcorn	1	1
Attala	1	3
Bolivar	73	72
Carroll	11	6
Chickasaw	1	0
Choctaw	0	1
Claiborne	0	1
Clarke	0	0
Clay	3	4
Coahoma	125	84
Copiah	1	0
Covington	1	1
DeSoto	24	25
Forrest	4	3
George	0	0
Grenada	17	17
Hancock	0	0
Harrison	9	8
Hinds	30	22
Holmes	76	50
Humphreys	136	108
Issaquena	2	4
Jackson	9	8
Jasper	3	7
Jefferson	1	2
Jefferson Davis	1	1
Jones	4	6
Kemper	3	4
Lafayette	1	2
Lauderdale	4	3
Lawrence	1	1
Leake	11	8
Lee	6	26
Leflore	499	451
Lincoln	4	0
Lowndes	8	3
Madison	21	21
Marion	2	2

Mississippi Counties	Fall 2018	Fall 2019
Marshall	28	28
Monroe	3	1
Montgomery	6	9
Neshoba	4	5
Newton	4	2
Noxubee	8	3
Oktibbeha	2	1
Panola	5	2
Perry	1	0
Pike	3	3
Prentiss	1	1
Quitman	25	15
Rankin	3	6
Scott	0	0
Sharkey	21	3
Simpson	2	1
Smith	1	2
Stone	0	2
Sunflower	183	206
Tallahatchie	53	69
Tate	3	3
Tunica	17	12
Walthall	0	1
Warren	3	4
Washington	228	236
Webster	4	3
Wilkinson	0	1
Winston	4	5
Yalobusha	1	1
Yazoo	33	16
Total	1769	1590

OUT-OF-STATE ENROLLMENT

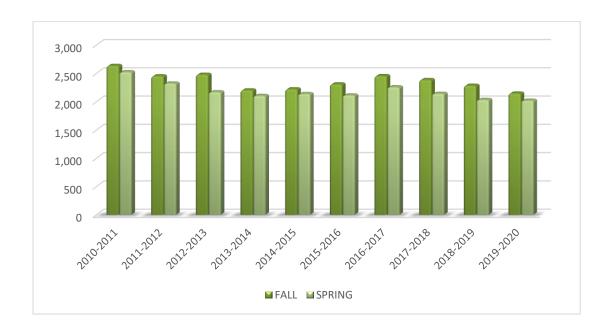
STATE	FALL 2018	FALL 2019
Alabama	24	17
Alaska	2	3
Arizona	4	2
Arkansas	13	16
California	27	26
Colorado	0	1
Delaware	1	0
Florida	32	35
Georgia	52	53
Hawaii	3	3
Illinois	87	67
Indiana	13	14
Kansas	0	1
Kentucky	2	1
Louisiana	31	28
Maryland	2	2
Michigan	11	22
Minnesota	13	15
Missouri	6	7
Nevada	1	0
New Jersey	1	2
New York	4	3
North Carolina	3	5
Ohio	5	5
Oklahoma	0	1
Oregon	2	0
Pennsylvania	3	3
Puerto Rico	2	1
South Carolina	3	3
Tennessee	124	131
Texas	51	46
Virginia	2	2
Washington	7	5
Wisconsin	4	3
Total	535	523

INTERNATIONAL ENROLLMENT

COUNTRY	FALL 2018	FALL 2019
Australia	1	1
Bahamas	1	1
Brazil	0	0
Canada	5	5
China	0	0
France	5	4
Georgia	0	0
Ghana	1	0
Kazakhstan	1	0
Kenya	2	1
Nigeria	9	20
Russia	0	1
Tanzania	0	0
United Kingdom	1	1
Total	26	34

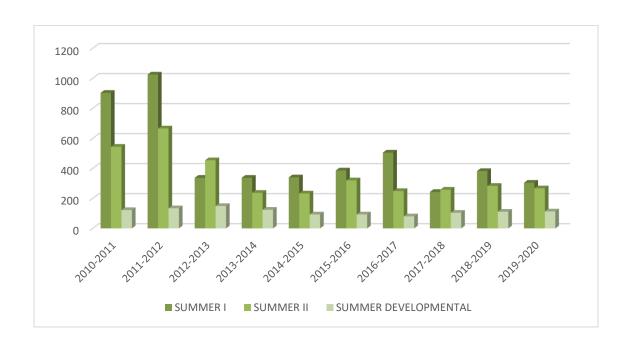
UNDUPLICATED ENROLLMENT: FALL-TO-SPRING

YEAR	FALL	SPRING	# CHANGE	% CHANGE
2010-2011	2,636	2,524	-112	-4.07%
2011-2012	2,452	2,324	-128	-5.30%
2012-2013	2,479	2,170	-309	-14.30%
2013-2014	2,203	2,105	-98	-4.45%
2014-2015	2,222	2,138	-84	-4.00%
2015-2016	2,309	2,114	-195	-9.22%
2016-2017	2,455	2,258	-197	-8.02%
2017-2018	2,385	2,142	-243	-10.20%
2018-2019	2,285	2,034	-251	-11.00%
2019-2020	2,147	2,021	-126	-5.87%



SUMMER SCHOOL ENROLLMENT

			SUMMER	
	SUMMER I	SUMMER II	DEVELOPMENTAL	TOTAL
2010-2011	903	544	122	1,569
2011-2012	1025	666	134	1,825
2012-2013	337	454	149	940
2013-2014	337	237	124	698
2014-2015	340	233	93	666
2015-2016	386	320	93	799
2016-2017	505	249	80	834
2017-2018	243	258	104	605
2018-2019	382	283	111	776
2019-2020	304	267	113	684



DEPARTMENTS & MAJORS 32

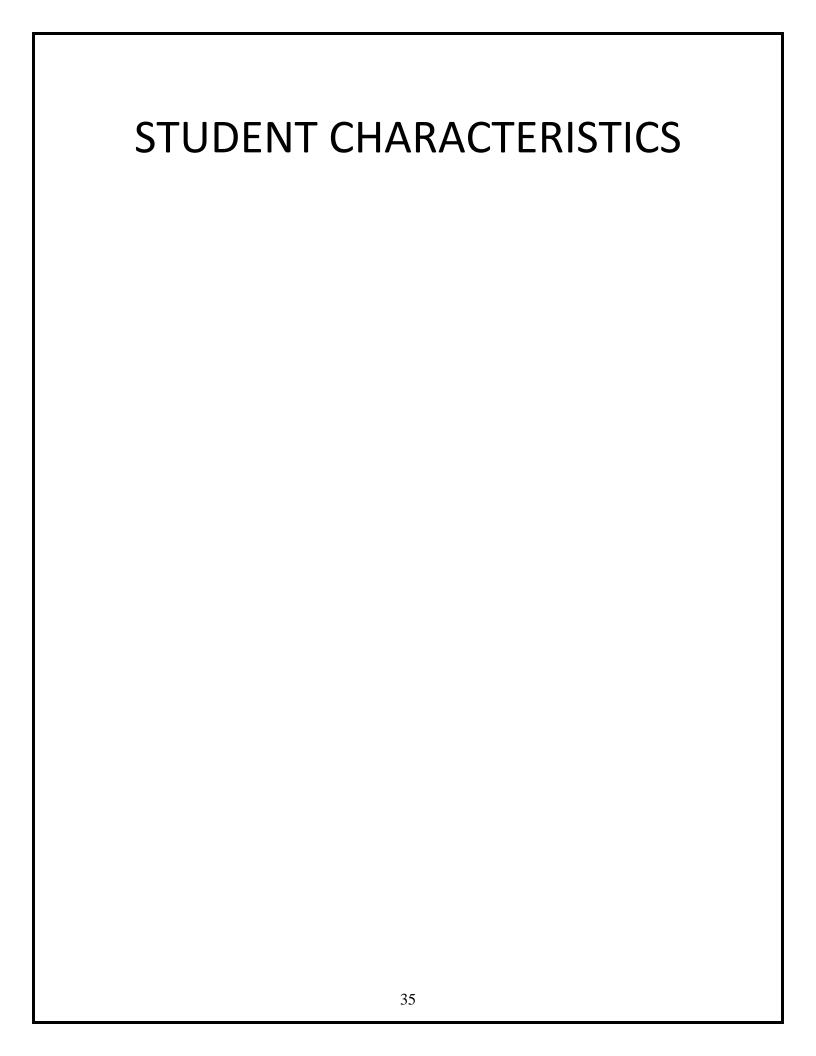
UNDUPLICATED ENROLLMENT BY DEPARTMENT AND MAJOR: 5-YEAR TREND

Department	Major	Fall 2015	Fall 2016	Fall 2017	Fall 2018	Fall 2019
Undergraduate Total		1,948	2,011	1,977	1,930	1,833
Business Administration	Accounting	47	52	33	34	34
Business Administration	Business Administration	209	214	219	199	187
Business Administration	Office Administration	1	0	0	0	0
Business Administration Total		257	266	252	233	221
Criminal Justice	Criminal Justice	184	171	168	163	132
Criminal Justice Total		184	171	168	163	132
Education	Early Childhood Education	107	116	113	97	106
Education	Elementary Education	72	51	44	39	47
Education	Secondary Education	-32	-46	-37	-34	-34
Education Total		179	167	157	136	153
Engineering Technology	Engineering Technology	91	90	104	110	100
Engineering Technology Total		91	90	104	110	100
English & Foreign Languages	English	18	18	31	25	29
English & Foreign Languages	English Education*	10	9	7	6	3
English & Foreign Languages Total		18	18	31	31	32
Music & Fine Arts	Art	15	15	19	21	21
Music & Fine Arts	Music	18	24	28	29	28
Music & Fine Arts	Music Education	30	24	24	19	14
Music & Fine Arts Total		63	63	71	69	63
Health, Physical Education & Recreation	HPER	225	213	182	200	171
Health, Physical Education & Recreation	HPER Education*	0	15	13	20	23
Health, Physical Education & Recreation To	al	225	213	182	220	194
Mass Communications	Communications	95	87	76	84	85
Mass Communications	Speech	6	9	6	7	6
Mass Communications Total		101	96	82	91	91
Mathematics, Computer & Info Sciences	Computer Science	60	60	77	52	55
Mathematics, Computer & Info Sciences	Mathematics	39	36	23	17	22
Mathematics, Computer & Info Sciences	Mathematics Education*	13	8	6	4	5
Mathematics, Computer & Info Sciences To	al	99	96	100	73	82
Natural Science & Environmental Health	Biology	194	208	202	204	202
Natural Science & Environmental Health	Chemistry	10	11	7	6	11
Natural Science & Environmental Health	Environmental Health	13	16	17	29	23
Natural Science & Environmental Health	Science Education*	4	6	7	3	3
Natural Science & Environmental Health Total		217	235	226	242	239
Social Science	General Studies	5	17	8	13	8
Social Science	Government & Politics	18	17	17	19	20
Social Science	History	16	14	7	8	10
Social Science	Political Science	0	0	0	0	0
Social Science	Pre-Law/Legal Studies	3	12	15	14	14

Social Science	Public Administration	0	0	0	0	0
Social Science	Social Science Education*	2	3	4	1	0
Social Science	Sociology	20	26	26	20	9
Social Sciences Total		62	86	73	75	61
Social Work	Social Work	217	217	211	177	151
Social Work Total		217	217	211	177	151
University College	Undecided/Non-Declared	205	247	283	310	314
University College Total		205	247	283	310	314
GRADUATE TOTAL		361	444	408	355	314
Business Administration	MBA	109	72	71	66	74
Business Administration Total		109	72	71	66	74
Criminal Justice	Criminal Justice	70	54	46	43	37
Criminal Justice Total		70	54	46	43	37
Education	Elementary Education	12	11	9	6	1
Education	Master of Arts in Teaching	15	119	73	55	44
Education	Special Education	3	8	3	6	3
Education Total		30	138	85	67	48
Health, Physical Education & Recreation	Sports Administration	0	44	81	69	69
Health, Physical Education & Recreation To	tal	0	44	81	69	69
Mass Communication	Convergent Media	0	9	27	22	17
Mass Communication Total		0	9	27	22	17
Natural Science & Environmental Health	Bioinformatics	12	11	6	6	7
Natural Science & Environmental Health	Environmental Health	14	14	8	13	10
Natural Science & Environmental Health To	otal	26	25	14	19	17
Other	Non-Declared	10	2	0	0	0
Other Total		10	2	0	0	0
Social Sciences	Rural Public Policy	29	24	18	11	10
Social Sciences Total		29	24	18	11	10
Social Work	Social Work	87	76	66	58	42
Social Work Total		87	76	66	58	42
GRAND TOTAL		2,309	2,455	2,385	2,285	2,147

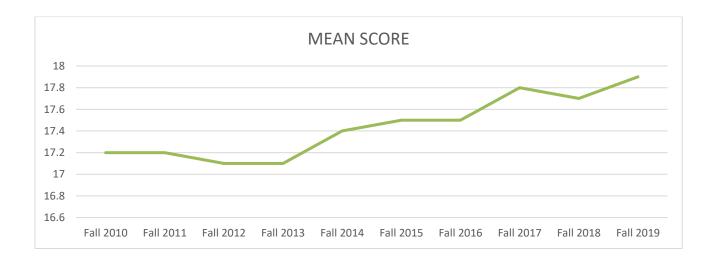
^{*}English Education, Mathematics Education, Science Education, and Social Sciences Education were consolidated as concentrations to form the Secondary Education Program as approved by IHL in October 2012. Combined totals are reported in the Education Department and concentrations are also reported in their respective departments.

^{**}Consolidated into Government & Politi



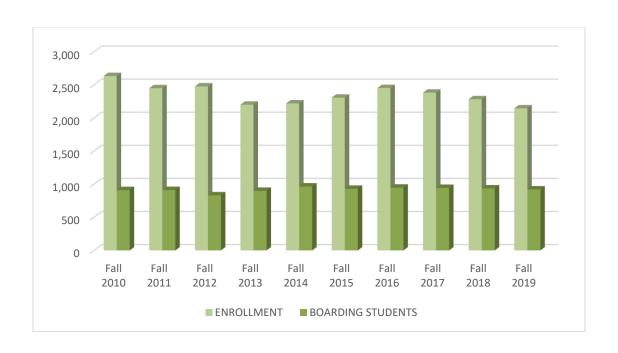
MEAN ACT COMPOSITE SCORE OF FIRST-TIME FRESHMEN

YEAR	MEAN SCORE	POPULATION
Fall 2010	17.2	387
Fall 2011	17.2	328
Fall 2012	17.1	392
Fall 2013	17.1	493
Fall 2014	17.4	399
Fall 2015	17.5	370
Fall 2016	17.5	393
Fall 2017	17.8	405
Fall 2018	17.7	380
Fall 2019	17.9	333



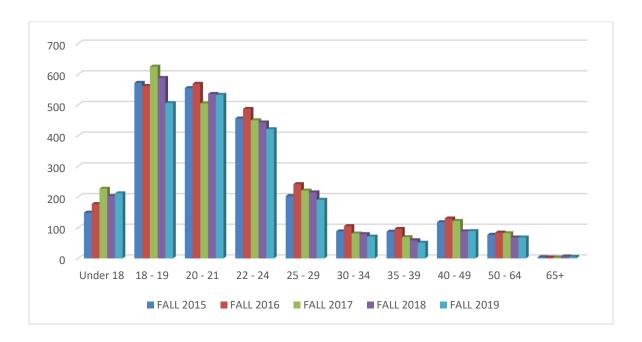
BOARDING STUDENT ENROLLMENT: 10-YEAR TREND

TERM	ENROLLMENT	BOARDING STUDENTS	% OF ENROLLMENT
Fall 2010	2,636	913	34.7%
Fall 2011	2,452	914	37.3%
Fall 2012	2,479	833	33.6%
Fall 2013	2,203	901	40.8%
Fall 2014	2,222	966	42.4%
Fall 2015	2,309	932	4.00%
Fall 2016	2,455	949	38.6%
Fall 2017	2,385	945	40.0%
Fall 2018	2,285	937	41.0%
Fall 2019	2,147	922	43.4%



UNDUPLICATED ENROLLMENT BY AGE RANGE: 5-YEAR TREND

AGE RANGE	FALL 2015	FALL 2016	FALL 2017	FALL 2018	FALL 2019
Under 18	149	177	227	203	212
18 - 19	572	562	625	588	506
20 - 21	555	569	505	536	533
22 - 24	456	487	450	443	421
25 - 29	203	242	221	215	191
30 - 34	88	105	81	79	71
35 - 39	87	96	69	59	51
40 - 49	118	130	122	88	89
50 - 64	77	84	82	68	68
65+	4	3	3	6	5
TOTAL	2,309	2,455	2,385	2,285	2,147



UNDUPLICATED ENROLLMENT BY AGE RANGE AND LEVEL

FALL 2018

Fall 2018	Undergraduate	Graduate	Total
Under 18	8	0	8
18 - 19	595	1	596
20 - 21	498	0	498
22 - 24	342	34	376
25 - 29	97	42	139
30 - 34	30	13	43
35 - 39	33	8	41
40 - 49	45	17	62
50 - 64	19	15	34
65+	0	0	0
Grand Total	1667	130	1797

FALL 2019

Fall 2019	Undergraduate	Graduate	Total
Under 18	219	0	219
18 - 19	28	1	29
20 - 21	5	2	7
22 - 24	16	58	74
25 - 29	13	69	82
30 - 34	5	33	38
35 - 39	3	25	28
40 - 49	11	49	60
50 - 64	10	38	48
65+	0	3	3
Grand Total	310	278	588

CREDIT HOUR PRODUCTION BY DEPARTMENT AND COURSE: 3-YEAR TREND

Level and Department	Summer 2017	Fall 2017	Spring 2018	TOTAL AY2018	Summer 2018	Fall 2018	Spring 2019	TOTAL AY2019	Summer 2019	Fall 2019	Spring 2020	TOTAL AY 2020
Developmental Level	983	476	169	1,628	1,361	310	168	1,839	1,384	248	127	1,759
English & Foreign Languages	240	183	63	486	333	125	64	522	339	110	55	504
English	240	183	63	486	333	125	64	522	339	110	55	504
Math, Computer & Inf. Sci.	263	293	106	662	362	185	104	651	367	138	72	577
Mathematics	263	293	106	662	362	185	104	651	367	138	72	577
University College	480	0	0	480	666	0	0	666	678	0	0	678
Reading	240	0	0	240	333	0	0	333	339	0	0	339
Skills	240	0	0	240	333	0	0	333	339	0	0	339
Undergraduate Level	2,689	25,023	23,025	50,737	3,266	24,238	22,251	49,755	2,636	22,799	21,015	46,450
Business Administration	348	2,208	2,331	4,887	414	1,893	2,034	4,341	285	1,839	1,857	3,981
Accounting	54	333	330	717	54	249	291	594	45	204	276	525
Business Administration	216	1,497	1,632	3,345	165	1,269	1,398	2,832	132	1,386	1,329	2,847
Organizational Management	78	378	369	825	195	375	345	915	108	249	252	609
Criminal Justice	90	980	927	1,997	108	791	695	1,594	180	771	633	1,584
Criminal Justice	90	980	927	1,997	108	791	695	1,594	180	771	633	1,584
Education	153	1,961	1,738	3,852	243	1,529	1,850	3,622	207	1,797	1,851	3,855
Early Childhood	150	963	831	1,944	204	678	984	1,866	156	849	900	1,905
Education	3	779	811	1,593	39	764	782	1,585	39	777	765	1,581
Reading	0	117	60	177	0	57	69	126	12	144	153	309
Special Education	0	102	36	138	0	30	15	45	0	27	33	60
English & Foreign Languages	219	2,639	2,633	5,491	249	2,689	2,411	5,349	264	2,575	2,505	5,344
Arabic	0	0	0	0	0	0	0	0	0	3	9	12
Chinese	0	72	132	204	0	57	51	108	0	36	48	84
English	171	2,372	2,285	4,828	186	2,500	2,183	4,869	186	2,278	2,067	4,531
Russian	0	0	45	45	0	0	0	0	0	6	15	21
Spanish	48	195	171	414	63	132	177	372	78	252	366	696
Engineering Technology	0	764	643	1,407	0	726	594	1,320	3	709	694	1,406
Engineering Technology	0	764	643	1,407	0	726	594	1,320	3	709	694	1,406
Fine Arts	72	1,731	1,273	3,076	48	1,766	1,252	3,066	0	1,565	900	2,465
Art	72	559	495	1,126	48	689	442	1,179	0	296	131	427
Music	0	1,172	778	1,950	0	1,077	810	1,887	0	1,269	769	2,038
Health, Phy. Ed. & Recreation	438	2,443	2,447	5,328	489	2,725	2,817	6,031	150	2,652	2,566	5,368
Health	228	651	540	1,419	252	555	693	1,500	36	879	711	1,626
Physical Education	159	1,453	1,394	3,006	237	1,759	1,593	3,589	114	1,497	1,408	3,019
Recreation	51	339	513	903	0	411	531	942	0	276	447	723
Mass Communication	462	1,306	1,303	3,071	522	1,970	1,397	3,889	384	1,545	1,850	3,779

Level and Department	Summer 2017	Fall 2017	Spring 2018	TOTAL AY2018	Summer 2018	Fall 2018	Spring 2019	TOTAL AY2019	Summer 2019	Fall 2019	Spring 2020	TOTAL AY 2020
Mass Communication	147	563	502	1,212	120	777	689	1,586	153	578	770	1,501
Speech	276	692	786	1,754	378	1,145	651	2,174	231	928	945	2,104
Theatre	39	51	15	105	24	48	57	129	0	39	135	174
Math, Computer & Inf. Sci.	274	2,524	2,380	5,178	348	2,267	1,987	4,602	330	2,002	1,558	3,890
Computer Science	103	928	844	1,875	159	740	764	1,663	114	703	532	1,349
Mathematics	171	1,596	1,536	3,303	189	1,527	1,223	2,939	216	1,299	1,026	2,541
Military Science	0	48	31	79	0	55	57	112	0	67	64	131
Military Science	0	48	31	79	0	55	57	112	0	67	64	131
Nat. Sci. & Envir. Health	168	3,139	2,887	6,194	179	3,019	2,810	6,008	423	2,731	2,727	5,881
Biology	47	1,257	1,379	2,683	32	1,382	1,370	2,784	161	1,274	1,204	2,639
Chemistry	27	726	483	1,236	3	652	500	1,155	67	713	612	1,392
Environmental Health	0	250	208	458	4	255	394	653	0	185	269	454
Physics	52	320	284	656	64	220	192	476	68	188	216	472
Science	42	586	533	1,161	76	510	354	940	127	371	426	924
Social Sciences	465	2,568	2,238	5,271	540	2,187	2,400	5,127	357	2,265	2,202	4,824
History	246	1,074	1,041	2,361	207	1,110	1,095	2,412	357	1,068	906	2,331
Public Administration	0	198	144	342	60	72	87	219	0	114	123	237
Pre-Law/Legal Studies	0	54	0	54	0	27	0	27	0	18	0	18
Political Science	0	651	480	1,131	0	348	555	903	0	429	501	930
Sociology	219	591	501	1,311	273	630	624	1,527	0	636	633	1,269
Social Science	0	0	72	72	0	0	39	39	0	0	39	39
Social Work	0	1,551	1,583	3,134	126	1,390	1,203	2,719	6	1,135	1,048	2,189
Social Work	0	1,551	1,583	3,134	126	1,390	1,203	2,719	6	1,135	1,048	2,189
University College	0	1,161	611	1,772	0	1,231	744	1,975	47	1,146	560	1,753
First Year Experience	0	306	53	359	0	286	77	363	8	240	70	318
Skills	0	855	558	1,413	0	945	667	1,612	39	906	490	1,435
Graduate Level	759	2,939	2,750	6,448	615	2,554	2,320	5,489	594	2,241	2,166	5,001
Business Administration	138	459	390	987	204	444	390	1,038	171	483	540	1,194
Business Administration	138	459	390	987	204	444	390	1,038	171	483	540	1,194
Criminal Justice	57	276	252	585	75	234	243	552	96	228	228	552
Criminal Justice	57	276	252	585	75	234	243	552	96	228	228	552
Education	42	450	375	867	45	402	318	765	30	318	303	651
Education	42	261	207	510	45	270	141	456	30	171	156	357
Special Education	0	189	168	357	0	132	177	309	0	147	147	294
English & Foreign Languages	0	3	9	12	0	0	0	0	0	0	0	0
English	0	3	9	12	0	0	0	0	0	0	0	0
Fine Arts	0	3	0	3	0	0	3	3	0	0	0	0
Music	0	3	0	3	0	0	3	3	0	0	0	0
Health, Phy. Ed. & Recreation	339	603	537	1,479	123	468	471	1,062	192	432	423	1,047
Physical Education	0	0	0	0	0	27	0	27	36	0	0	36
Sport Administration	339	603	537	1,479	123	441	471	1,035	156	432	423	1,011
Mass Communication	0	177	142	319	0	150	126	276	0	126	129	255

Level and Department	Summer 2017	Fall 2017	Spring 2018	TOTAL AY2018	Summer 2018	Fall 2018	Spring 2019	TOTAL AY2019	Summer 2019	Fall 2019	Spring 2020	TOTAL AY 2020
Convergent Media	0	177	142	319	0	150	126	276	0	126	129	255
Nat. Sci. & Envir. Health	0	125	208	333	3	169	136	308	0	147	114	261
Bioinformatics	0	54	60	114	0	66	66	132	0	60	69	129
Environmental Health	0	68	97	165	3	103	70	176	0	66	45	111
Science	0	3	51	54	0	0	0	0	0	21	0	21
Social Sciences	6	129	141	276	0	78	111	189	0	66	60	126
Rural Public Policy & Plng.	6	129	141	276	0	78	111	189	0	66	60	126
Social Work	177	714	696	1,587	165	609	522	1,296	105	441	369	915
Social Work	177	714	696	1,587	165	609	522	1,296	105	441	369	915
Grand Total	4,431	28,438	25,944	58,813	5,242	27,102	24,739	57,083	4,614	25,288	23,308	53,210

STUDENT FTE-TO-FACULTY FTE RATIO: 10-YEAR TREND

YEAR	FTE STUDENT	FTE FACULTY	RATIO
Fall 2010	2,233	126	18:01
Fall 2011	2,043	130	16:01
Fall 2012	2,080	134	16:01
Fall 2013	1,986	126	16:01
Fall 2014	1,940	115	17:01
Fall 2015	1,996	120	17:01
Fall 2016	2,008	120	17:01
Fall 2017	2,385	110	22:01
Fall 2018	1,873	110	17:01
Fall 2019	1,743	109	16:01



RETENTION RATES: 10-YEAR TREND

			RETENT	ION (%)	
	*Size of				
	Freshmen	Retention	Retention	Retention	Retention
Cohort					
Year	Cohort	2nd Year	3rd Year	4th Year	5th Year
2010	382	63%	51%	55%	18%
2011	300	61%	48%	39%	22%
2012	389	53%	41%	31%	17%
2013	459	65%	47%	42%	19%
2014	386	66%	48%	46%	17%
2015	369	60%	38%	34%	15%
2016	390	61%	45%	35%	18%
2017	402	62%	44%	35%	
2018	355	61%	49%		
2019	310	62%			
			RETENT	TON (#)	
	*Size of				
	Freshmen	Retention	Retention	Retention	Retention
Cohort					
Year	Cohort	2nd Year	3rd Year	4th Year	5th Year
2010	382	240	196	211	68
2011	300	183	143	116	66
2012	389	206	159	122	66
2013	459	297	217	193	86
2014	386	253	184	176	65
2015	369	223	139	125	54
2016	390	239	174	137	70
2017	402	248	178	141	
2018	355	217	173		
2019	310	193			

^{*}Cohort based on First-time, Full-Time Freshmen

GRADUATION RATES: 10-YEAR TREND

			GRADU	ATION %	
	*Size of				
	Freshmen				
	Cohort	Graduation	Graduation	Graduation	Graduation
Cohort					
Year		4th Year	5th Year	6th Year	Cumulative
2005	398	11%	10%	3%	24%
2006	443	12%	7%	3%	22%
2007	485	11%	10%	6%	26%
2008	446	13%	11%	6%	30%
2009	413	10%	10%	2%	22%
2010	382	18%	9%	4%	31%
2011	300	15%	13%	3%	30%
2012	388	17%	8%	4%	29%
2013	459	19%	9%	4%	32%
2014	387	16%	9%	3%	27%
			GRADUA	TION (#)	
	*Size of				
	Freshmen				
	Cohort	Graduation	Graduation	Graduation	Graduation
Cohort					
Year		4th Year	5th Year	6th Year	Cumulative
2005	398	43	41	12	96
2006	443	55	31	13	99
2007	485	51	46	29	126
2008	446	57	50	26	133
2009	413	43	42	7	92
2010	382	68	35	16	119
2011	300	43	38	9	90
2012	388	65	32	15	112
2013	459	87	40	19	146
2014	387	62	34	10	106

^{*}Cohort based on First-time, Full-Time Freshmen

DEGREES GRANTED BY DEPARTMENT AND LEVEL

Departments & Programs	2010	2011	2012	2013	2014	2015	2016	2017	2018	2019	2020
Undergraduates Totals	319	305	345	366	386	323	305	322	302	287	246
Business Administration											
Accounting	11	11	6	6	6	3	6	7	5	2	5
Business Administration	28	47	40	62	65	67	34	29	28	34	29
Office Administration	8	12	2	4	2	1	0	0	0	0	0
Business Administration Total	47	70	48	72	73	71	40	36	33	36	34
Criminal Justice											
Criminal Justice	23	17	27	28	33	28	41	24	26	27	14
Criminal Justice Total	23	17	27	28	33	28	41	24	26	27	14
Education											
Early Childhood Education	69	46	33	33	43	41	32	37	29	20	19
Elementary Education	7	8	6	5	5	3	2	3	0	0	1
Education Total	76	54	39	38	48	44	34	40	29	20	20
Engineering Technology											
Engineering Technology	5	4	10	15	18	13	14	16	14	13	12
Engineering Technology Total	5	4	10	15	18	13	14	16	14	13	12
English & Foreign Languages											
English	0	2	6	5	6	5	8	9	5	5	9
English Education	4	0	2	0	2	6	5	1	0	1	0
English & Foreign Languages Total	4	2	8	5	8	11	13	10	5	6	9
Fine Arts & Music											
Art	2	0	1	3	0	2	0	0	0	0	3
Music	3	2	9	6	5	4	6	7	8	5	8
Music Education	0	2	0	1	1	0	1	0	0	1	0
Fine Arts & Music Total	5	4	10	10	6	6	7	7	8	6	11
Health Physical Education & Recreation											
HPER	35	29	35	59	50	47	36	33	31	29	21
Health Physical Education & Recreation											
Total	35	29	35	59	50	47	36	33	31	29	21
Mass Communication	Г	Г	1		Г	1	Т	1	Т		
Communications	17	13	25	17	17	17	14	16	10	18	11

Departments & Programs	2010	2011	2012	2013	2014	2015	2016	2017	2018	2019	2020
Speech	9	10	15	10	12	2	3	2	2	5	1
Mass Communication Total	26	23	40	27	29	19	17	18	12	23	12
Math, Computer Science & Info Science											
Computer Science	6	1	6	9	3	3	7	5	10	7	7
Mathematics	7	2	9	5	6	2	5	11	12	1	6
Mathematics Education	0	4	1	1	0	2	1	2	0	0	0
Math, Computer Science & Info Science											
Total	13	7	16	15	9	7	13	18	22	8	13
Natural Science & Environmental											
Health	24	47	20	20	22	12	24	25	20	20	25
Biology	21	17	20	30	32	12	21	25	28	29	3
Chemistry	2	4	2	0	7	4	1	0	5	2	4
Environmental Health	4	0	1	3	3	0	3	1	0	5	0
Science Education	0	0	1	1	2	0	0	0	1	0	0
Natural Science & Environmental Health Total	27	21	24	34	44	16	25	26	34	36	32
Social Sciences	21	21	24	34	44	10	25	20	34	30	32
General Studies	0	0	0	0	0	1	13	20	29	36	4
Government & Politics	0	0	0	0	0	0	4	20	29	30	7
	11	9	10	8	6	0	0	2	3	1	2
History Political Science	5	2			6	0		0	0	0	0
			4	4			0			3	3
Pre-Law/Legal Studies Public Administration	0	0	0	0	0	0	2	1	2		0
	4	2	2	0	1	0	0	2	0	0	0
Social Science Education	1	0	1	0	0	0	0	0	0	0	1
Sociology	4	5	10	2	8	1	3	3	3	3	17
Social Sciences Total	25	18	27	14	21	2	22	30	39	46	
Social Work	22	F.C.	C4	40	47	47	27		24	27	28
Social Work	33	56	61	49	47	47	37	64	34	37	
Social Work Total	33	56	61	49	47	47	37	64	34	37	28
Graduate Totals	83	102	128	89	70	107	108	91	109	103	
Business Administration		6	4.0	, 1		24	20	22	22	20	22
MBA	4	6	16	7	9	21	30	22	22	20	22
Business Administration Total	4	6	16	7	9	21	30	22	22	20	22

Departments & Programs	2010	2011	2012	2013	2014	2015	2016	2017	2018	2019	2020
Mass Communications				<u> </u>							
Convergent Media	0	0	0	0	0	0	0	0	0	2	5
Mass Communication Total	0	0	0	0	0	0	0	0	0	2	5
Criminal Justice											
Criminal Justice	24	33	36	15	14	26	13	13	10	10	3
Criminal Justice Total	24	33	36	15	14	26	13	13	10	10	3
Education											
Elementary Education	8	3	1	0	2	4	0	2	3	4	0
Master of Arts in Teaching	12	22	16	18	5	13	10	7	6	6	8
Special Education	2	4	2	2	1	0	0	3	3	2	1
Education Total	22	29	19	20	8	17	10	12	12	12	9
Health Physical Education & Recreation											
Sport Administration	0	0	0	0	0	0	0	0	17	28	24
Health Physical Education & Recreation											
Total	0	0	0	0	0	0	0	0	17	28	24
Natural Science & Environmental Health											
Bioinformatics	4	5	6	5	7	5	7	6	4	2	2
Environmental Health	1	4	2	10	6	4	3	5	2	2	3
Natural Science & Environmental											
Health Total	5	9	8	15	13	9	10	11	6	4	5
Social Sciences											
Rural Public Policy & Planning	9	5	5	6	5	4	4	2	10	4	2
Social Sciences Total	9	5	5	6	5	4	4	2	10	4	2
Social Work											
Social Work	19	20	44	26	21	30	41	31	32	23	11
Social Work Total	19	20	44	26	21	30	41	31	32	23	11
Grand Total Undergraduates & Graduates	402	407	473	455	456	430	413	413	411	390	327

FACULTY & STAFF

FULL-TIME FACULTY BY RANK

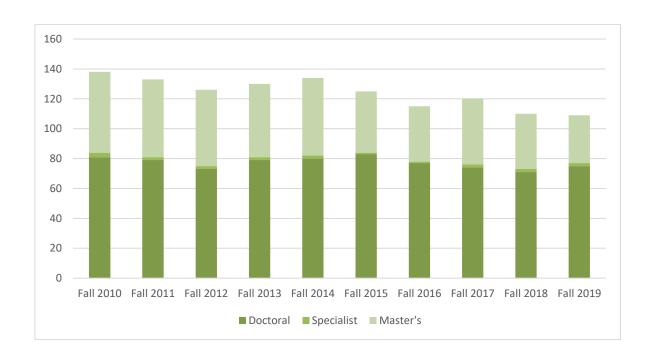
					Asso	ciate	Assis	tant		
	Total		Profe	Professor Profe		essor Pro		essor	Instructor	
DEPARTMENTS	2018	2019	2018	2019	2018	2019	2018	2019	2018	2019
Business Administration	12	11	2	2	1	3	4	2	5	4
Criminal Justice	6	6	2	2	1	2	3	2	0	0
Education	12	12	2	2	1	1	8	8	1	1
Engineering Technology	4	5	0	0	1	1	0	0	3	4
English & Foreign Lang.	10	10	2	2	2	1	3	3	3	4
Fine Arts	12	14	2	5	5	0	4	7	1	2
HPER	6	6	0	0	1	1	1	1	4	4
Mass Communications	8	5	0	0	3	2	0	0	5	3
MCIS	11	10	1	2	3	2	5	4	2	2
NSEH	11	13	5	6	2	1	4	6	0	0
Social Sciences	8	6	1	2	4	2	3	2	0	0
Social Work	9	10	0	0	1	1	4	5	4	4
University College	1	1	0	0	0	0	0	0	1	1
TOTAL	110	109	17	23	25	17	39	40	29	29

AVERAGE FACULTY SALARIES BY RANK

RANK	2015	2016	2017	2018	2019
Professor	\$65,324	\$64,586	\$64,586	\$64,725	\$63,402
Associate Professor	\$56,015	\$57,929	\$60,246	\$57,590	\$59,330
Assistant Professor	\$51,685	\$53,469	\$52,331	\$54,565	\$54,553
Instructor	\$41,796	\$42,532	\$42,532	\$44,961	\$44,374

FULL-TIME FACULTY BY HIGHEST DEGREE EARNED AND GENDER: 10-YEAR TREND

		Doctors		Specialists				Masters		
										Grand
Term	Male	Female	Total	Male	Female	Total	Male	Female	Total	Total
Fall 2010	50	31	81	1	2	3	24	30	54	138
Fall 2011	48	31	79	1	1	2	23	29	52	133
Fall 2012	45	28	73	1	1	2	23	28	51	126
Fall 2013	45	34	79	1	1	2	21	28	49	130
Fall 2014	44	36	80	1	1	2	21	31	52	134
Fall 2015	45	38	83	1	0	1	19	23	41	125
Fall 2016	42	35	77	1	0	1	18	19	37	115
Fall 2017	41	33	74	1	1	2	20	24	44	120
Fall 2018	34	37	71	1	1	2	18	19	37	110
Fall 2019	32	43	75	1	1	2	17	15	32	109



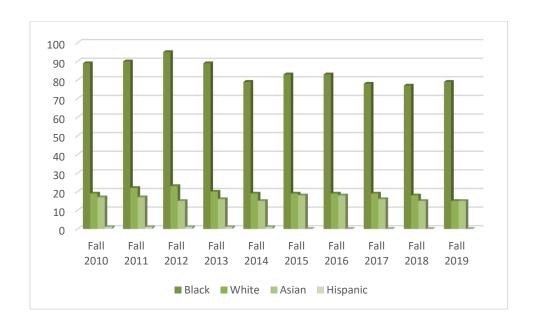
FULL-TIME FACULTY BY TENURE: 10-YEAR TREND

			Non-		
Term	Tenured	%	Tenured	%	Total
Fall 2010	49	39%	77	61%	126
Fall 2011	58	45%	72	55%	130
Fall 2012	58	43%	76	57%	134
Fall 2013	61	48%	65	52%	126
Fall 2014	67	58%	48	42%	115
Fall 2015	60	50%	60	50%	120
Fall 2016	60	50%	60	50%	120
Fall 2017	53	47%	60	53%	113
Fall 2018	54	49%	56	51%	110
Fall 2019	51	47%	58	53%	109



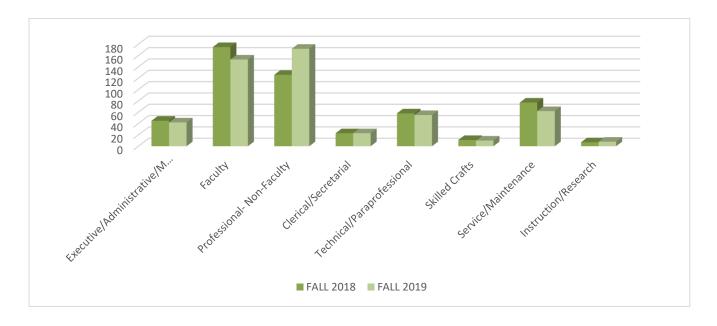
FULL-TIME FACULTY BY ETHNICITY AND GENDER: 10-YEAR TREND


	Black				White		Asian			Hispanic		G	irand Tota	al	
Term	Male	Female	Total	Male	Female	Total	Male	Female	Total	Male	Female	Total	Male	Female	Total
Fall 2010	45	44	89	11	8	19	13	4	17	0	1	1	69	57	126
Fall 2011	41	49	90	12	10	22	14	3	17	0	1	1	67	63	30
Fall 2012	40	55	95	14	9	23	12	3	15	0	1	1	66	68	134
Fall 2013	41	48	89	11	9	20	13	3	16	0	1	1	65	61	126
Fall 2014	37	42	79	11	8	19	13	3	15	0	1	1	61	54	115
Fall 2015	36	47	83	11	8	19	14	4	18	0	0	0	61	59	120
Fall 2016	36	47	83	11	8	19	13	5	18	0	0	0	60	60	120
Fall 2017	35	43	78	12	7	19	12	4	16	0	0	0	59	54	113
Fall 2018	31	46	77	11	7	18	11	4	15	0	0	0	53	57	110
Fall 2019	32	47	79	7	8	15	11	4	15	0	0	0	50	59	109



EMPLOYEES BY EEOC

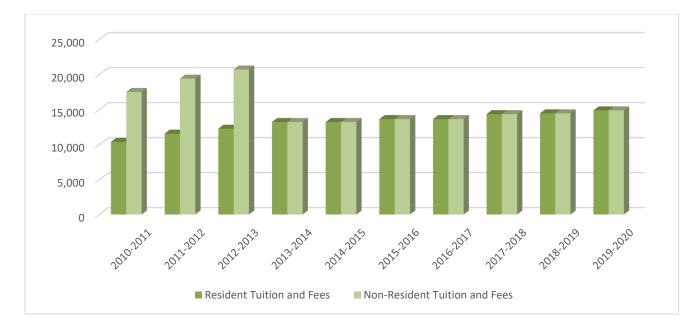
EEO CATEGORY	FALL 2018	FALL 2019
Executive/Administrative/Managerial	45	42
Faculty	175	153
Professional- Non-Faculty	126	172
Clerical/Secretarial	23	23
Technical/Paraprofessional	58	55
Skilled Crafts	11	10
Service/Maintenance	77	62
Instruction/Research	7	8
Total	522	525





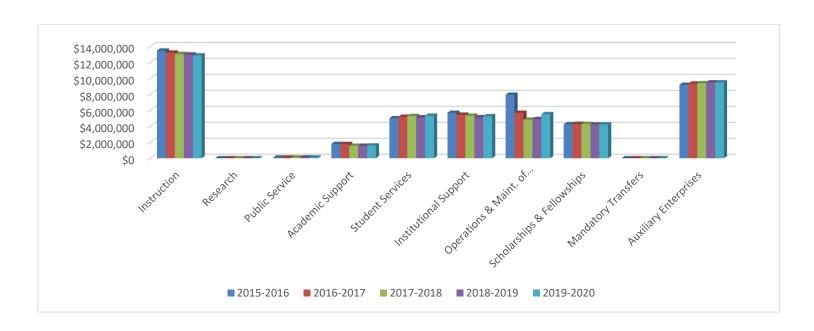
RESIDENT AND NON-RESIDENT TUITION: 10-YEAR TREND

			Residen	t			Non-Resident						
Year	Tuition	Room*	Board*	Activity Fee	Laundry	Total	Year	Tuition	Room*	Board*	Activity Fee	Laundry	Total
2010-2011	\$4,831	\$3,090	\$2,447	\$0	\$120	\$10,368	2010-2011	\$11,972	\$3,090	\$2,447	\$0	\$0	\$17,509
2011-2012	5,232	3,400	2,800	0	120	11,552	2011-2012	13,080	3,400	2,800	0	120	19,400
2012-2013	5,628	3,570	2,940	0	120	12,258	2012-2013	14,076	3,570	2,940	0	120	20,706
2013-2014	5,916	3,936	3,241	0	120	13,213	2013-2014	5,916	3,936	3,241	0	120	13,213
2014-2015	5,916	3,916	3,241	20	120	13,213	2014-2015	5,916	3,916	3,241	20	120	13,213
2015-2016	6,096	4,055	3,339	20	120	13,630	2015-2016	6,096	4,055	3,339	20	120	13,630
2016-2017	6,096	4,055	3,339	20	120	13,630	2016-2017	6,096	4,055	3,339	20	120	13,630
2017-2018	6,422	4,258	3,506	20	130	14,336	2017-2018	6,422	4,258	3,506	20	130	14,336
2018-2019	6,530	4,258	3,506	20	130	14,444	2018-2019	6,530	4,258	3,506	20	130	14,444
2019-2020	6,726	4,386	3,612	20	130	14,874	2019-2020	6,726	4,386	3,612	20	130	14,874



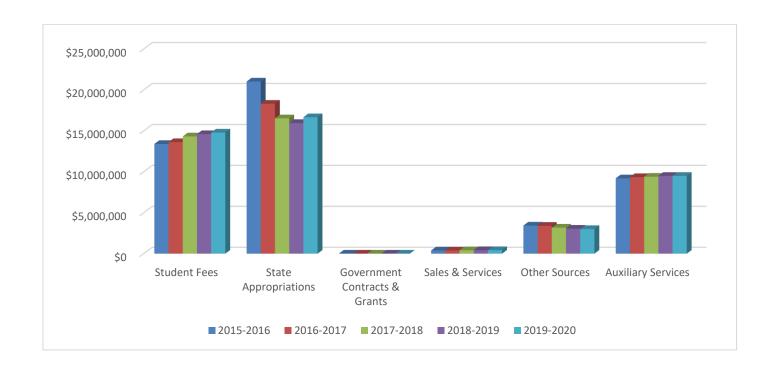
CURRENT E & G EXPENDITURES: 5-YEAR TREND

	2015-2016	2016-2017	2017-2018	2018-2019	2019-2020
Instruction	\$13,476,027	\$13,232,009	\$13,065,168	\$12,996,777	\$12,878,017
Research	0	0	0	0	0
Public Service	90,324	90,324	90,526	92,681	92,651
Academic Support	1,790,866	1,780,572	1,560,241	1,563,416	1,594,138
Student Services	5,007,258	5,191,290	5,289,354	5,126,761	5,328,671
Institutional Support	5,687,926	5,454,511	5,328,114	5,135,357	5,255,820
Operations & Maint. of Physical					
Plant	7,951,214	5,690,082	4,831,097	4,913,665	5,519,010
Scholarships & Fellowships	4,252,349	4,305,500	4,295,500	4,221,343	4,231,693
Mandatory Transfers	0	0	0	0	0
Auxiliary Enterprises	9,200,000	9,350,000	9,400,000	9,500,000	9,500,000
Total	\$47,455,964	\$45,094,288	\$43,860,000	\$43,550,000	\$44,400,000



CURRENT E & G REVENUES: 5-YEAR TREND

	2015-2016	2016-2017	2017-2018	2018-2019	2019-2020
Student Fees	\$13,398,040	\$13,623,600	\$14,318,200	\$14,599,500	\$14,792,950
State Appropriations	21,024,743	18,313,456	16,533,366	15,963,976	16,663,233
Government Contracts & Grants	6,000	6,000	6,000	6,000	6,000
Sales & Services	395,000	395,000	420,000	430,000	430,000
Other Sources	3,432,181	3,406,232	3,182,434	3,050,524	3,007,817
Auxiliary Services	9,200,000	9,350,000	9,400,000	9,500,000	9,500,000
Total	47,455,964	45,094,288	43,860,000	43,550,000	44,400,000



RESEARCH AND SPONSORED PROGRAMS BY FUNDING SOURCE

Year	Federal	State	Private/Corporate	Total
FY2010	\$10,474,175	\$1,638,544	\$324,864	\$12,437,583
FY 2011	7,517,441	0	10,000	7,527,441
FY 2012	6,188,892	854,398	823,040	7,866,330
FY 2013	5,858,844	744,699	145,500	6,749,043
FY 2014	5,475,649	902,416	145,500	6,523,565
FY 2015	5,232,727	1,172,222	145,500	6,550,449
FY 2016	6,985,659	2,039,800	145,500	9,170,959
FY 2017	5,879,556	713,593	988,037	7,581,186
FY 2018	6,612,989	665,796	122,174	7,400,959
FY 2019	7,199,541	1,017,240	238,573	8,455,354



LIBRARY RESOURCES

COLLECTION	#
Volumes	129,742
Print Periodicals	202
Full-text Electronic Periodicals	32,275
Daily Print Newspapers	14
Video Titles	1,733 (Physical) + 470 (Digital) = 2,203
Electronic Book Titles	53,385
Slide Titles	Microfiche $(507,061)$ + Microfilm $(28,239)$ = $535,300$

ELECTRONIC DATABASES

ACM Digital Library Credo Reference Ebscohost Ebscohost Discovery Ebscohost Ebooks

FirstSearch

HERBIE -MVSU's Online Public Access Catalog (provided by Sirsi Dynix)

ILLiad (for Interlibrary Loan Requests)

JSTOR

OCLC

National Library of Medicine Naxos Music Library Nexis Uni

nexis uni

Prep-Step

ProQuest (Dissertation Abstract and Index) Springshare (Lib Analytics and LibGuides

Turnitin

WorldCat

MEMBERSHIPS

Association for Educational Communications and Technology

ALA (American Library Association)

American Correctional Association

Dancing Rabbit Library Consortia

HBCU Library Alliance

LYRASIS

MAGNOLIA

OCLC

MHS (Mississippi Historical Society) Archives

MLA (Mississippi Library Association)

NBEA (National Business Education) Membership

NSTAIC (National Science Teachers Association Institutional Comprehensive) Membership

GLOSSARY OF TERMS

TERM	DEFINITIONS
AY:	FactBook abbreviations for Academic Year (Fall, Spring, Summer).
Cohort:	Groups of first-time freshmen who enter the university, during the
	same term, who are used to track retention and graduation rates.
D 1' (1/E 11)	Enrollment of (Main Campus + Greenville Center + Greenwood
Duplicated (Enrollment):	Center).
To the de Control Declar	If students are enrolled on two campuses, they will be counted twice.
Faculty-to-Student Ratio:	Faculty FTE to Student FTE ratio. Starting in Fall 1999, Faculty FTE=Full-Time Faculty + (Total Credit
Faculty FTE:	Hours taught by Part-Time and Adjunct Faculty)/12.
First-Time Freshmen:	A first-time freshmen who has never previously attended a college or
	university; a transferring students with less than 12 hours; a student
	enrolled in the fall term who attended the same college for the first time
	during the prior summer term; or a student who successfully completed
	the 12 hour Summer Developmental Program or a student with advance
	standing (college credits earned while in high school).
Freshmen:	Undergraduate student completing less than 30 hours in a degree
	program.
FTE:	Full-time equivalent.
Full-Time Undergraduate:	Students enrolled in 12 or more hours during a given term.
Full-Time Instructional Faculty:	Employees whose primary responsibilities is teaching full-time.
Full-Time Graduate:	Graduate student enrolled in 9 or more hours in a given term
GS:	FactBook abbreviations for Graduate Studies.
Graduate:	Students admitted to and enroll in the graduate degree program.
Graduation Rate:	The percentage of students, from a particular FTF cohort, who graduate
Graduation Rate.	within 4, 5, or 6 years.
Junior:	Undergraduate student completing less 60 to 89 hours in a degree.
Not Identified (No ID):	Not Identified. Refers to students or employees who did not specify
rvot Identified (140 IB).	an ethnicity upon entering the University.
Over 21:	Students, age 21 and older, who are admitted as non-degree seeking
Over 21.	their first term.
Part-Time Undergraduate:	Undergraduate students enrolled in less than 12 hours during a given
	term.

TERM	DEFINITIONS
Retention Rates:	Percentage of a first-time freshmen cohort that returns each subsequent fall term.
Senior:	Undergraduate student completing 90 or more hours in a degree.
Sophomore:	Undergraduate student completing 30 to 59 hours in a degree.
Student Credit Hour Production:	The sum of all credit hours in which students are enrolled during a given term.
Student FTE:	Student FTE=(Undergraduate student FTE + Graduate student FTE); Undergraduate student FTE = undergraduate students credit hours/15; Graduate student FTE = graduate students credit hours/12.
Transient:	Students enrolled at another university taking courses at MVSU with intentions to transfer the credits.
UC:	FactBook abbreviations for University College; Enrollment includes students who have not declared a major.
Unduplicated (Enrollment):	Total student enrollment counting students only once, even if they take classes on more than one campus.